# Google Analytics Made Easy

Overview of the basic features and guidance on common report generation

## Agenda:

- 10 Important Elements
- 6 Easy Reports
- Exporting
- Questions

## What is Google Analytics? Session

Pageview User

## Do I have it already installed?

Yes!

### Why do we need it?

Greater Insights = Greater Control

## What does it do?

Executives

# Content Writers & Web Developers

Marketing Folks

### **Here are the Basics:**

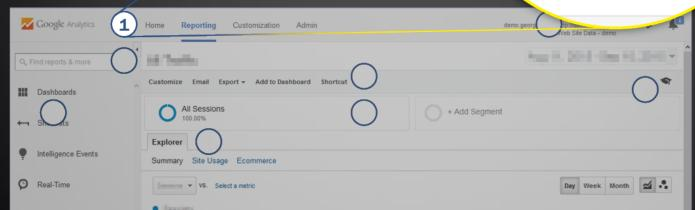
#### **Google Analytics Interface**

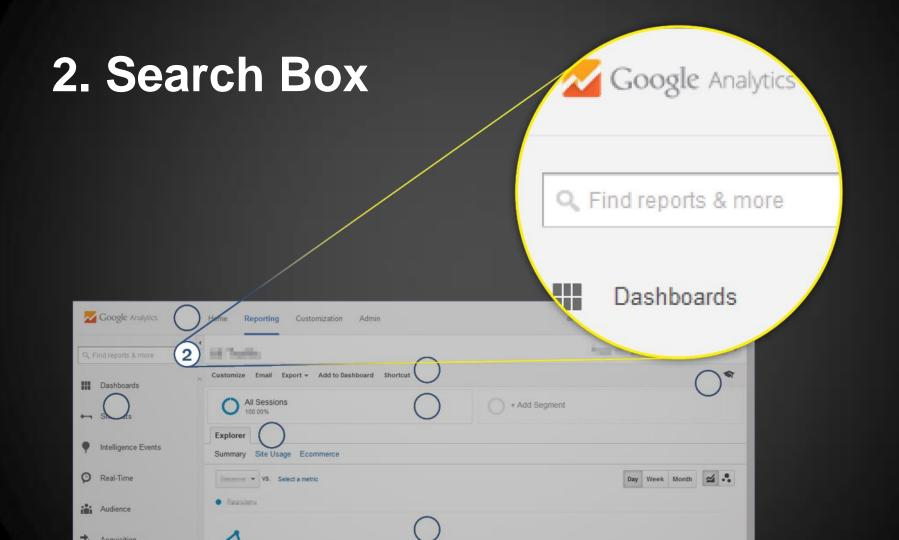


## 1. Navigation Links

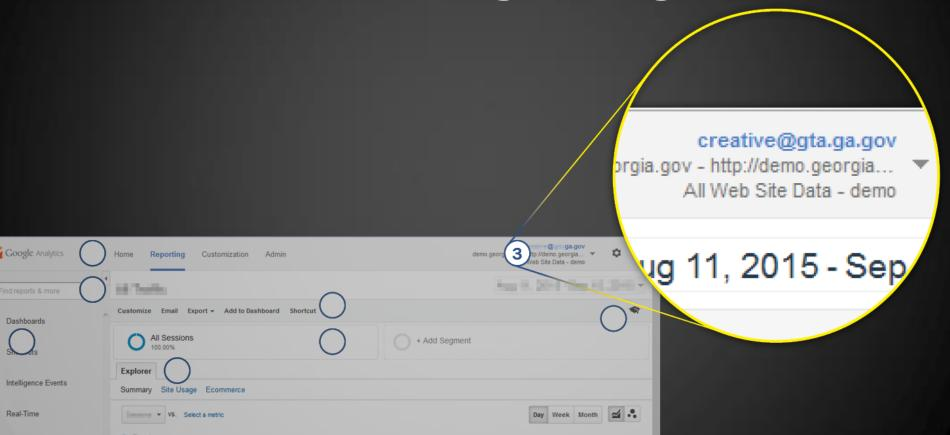
Home Reporting Cu

#### Traffic

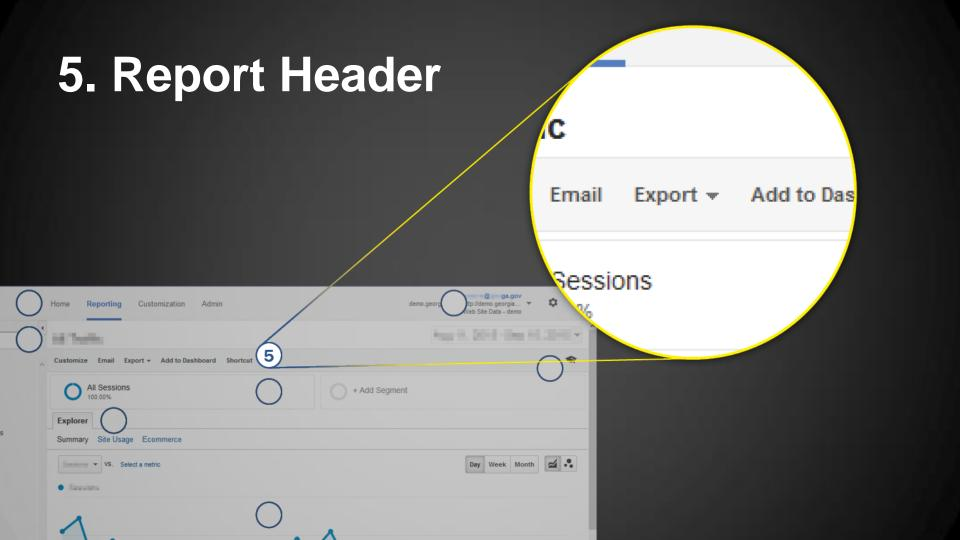




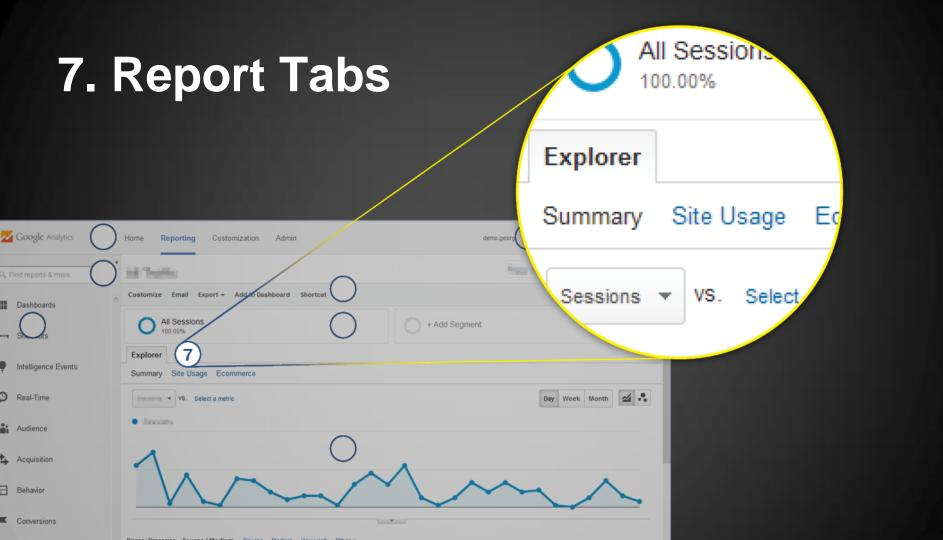
## 3. Accounts, Settings, Diagnostics



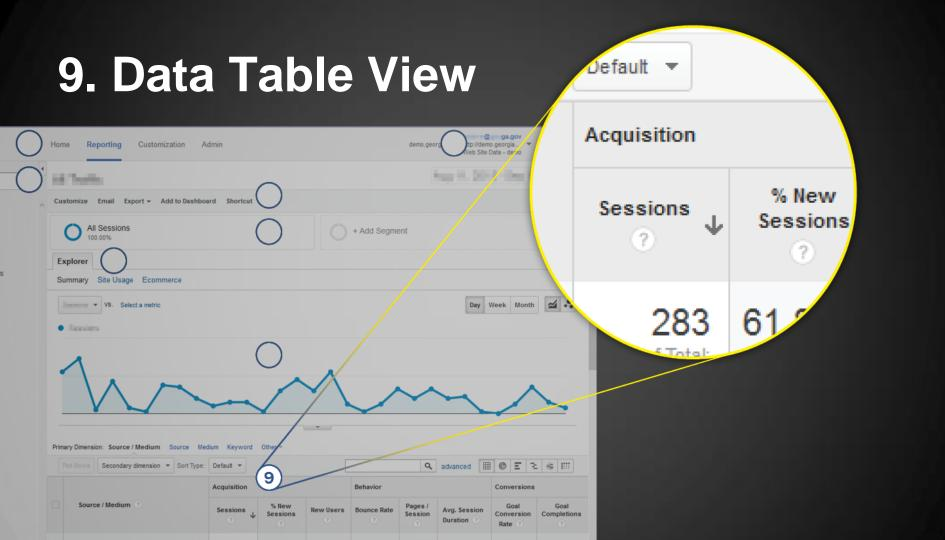
#### 4. Report Navigation Dashboards Shortcuts Google Analytics Reporting Customization Admin Intelligence Events Customize Email Export ▼ Add to Dashboard Shortcut + Add Segment Intelligence Events Summary Site Usage Ecommerce Real-Time Day Week Month ▼ VS. Select a metric Elevations Audience Acquisition ■ Behavior





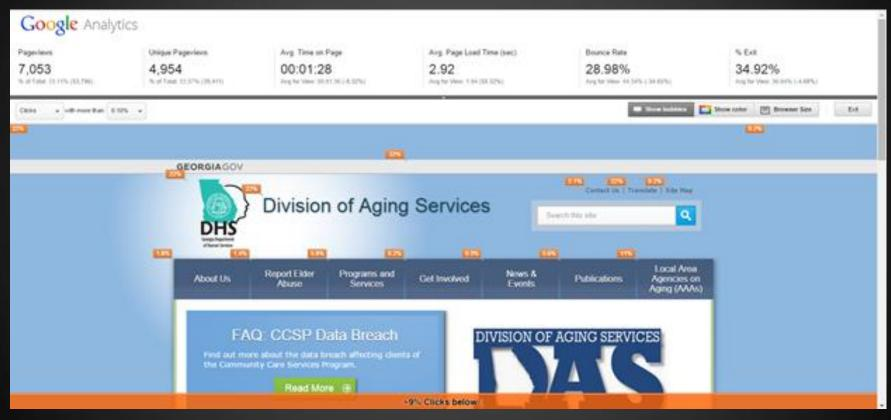


#### 8. Graph View Customization Admin Reporting p://demo\_georgia... eb Site Data - demo Customize Email Export ▼ Add to Dashboard Shortcut All Sessions + Add Segment Aug 22 Explorer Summary Site Usage Ecommerce Day Week Month ▼ VS. Select a metric Resident Keyword Primary Dimension: Source / Medium Source Medium Keyword Other > Q advanced III ( E 72 & IIII Plot Rows | Secondary dimension ▼ | Sort Type: | Default ▼ Acquisition Behavior Conversions Source / Medium Sessions New Users Bounce Rate Avg. Session Sessions Session Conversion Completions Duration

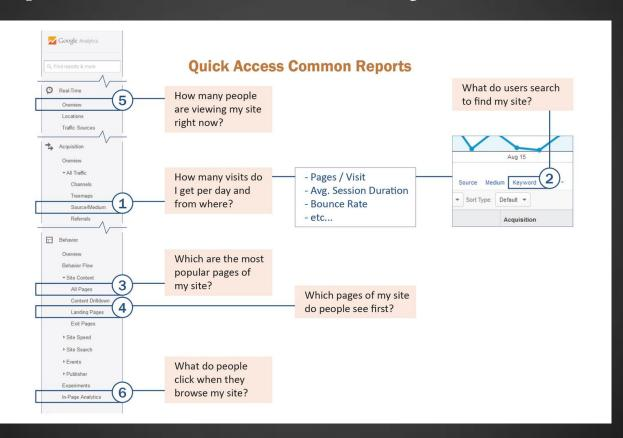


10. Analytics Education 10, 2015 Customization Export - Add to Dashboard Shortcut + Add Segment sage Ecommerce Day Week Month Select a metric

## In-Page Analytics



### Quick Reports that will make your life easier:



## **Exporting your data**

### interactive.georgia.gov

## Thank You!

