# The SAT

# Question-and-Answer Service Student Guide



Ideas for using the QAS report



The answer key for the test you took



Instructions for scoring your test



# **About College Board**

College Board is a mission-driven not-for-profit organization that connects students to college success and opportunity. Founded in 1900, College Board was created to expand access to higher education. Today, the membership association is made up of over 6,000 of the world's leading educational institutions and is dedicated to promoting excellence and equity in education. Each year, College Board helps more than seven million students prepare for a successful transition to college through programs and services in college readiness and college success—including the SAT® and the Advanced Placement Program®. The organization also serves the education community through research and advocacy on behalf of students, educators, and schools. For further information, visit collegeboard.org.

#### SAT CUSTOMER SERVICE

You can reach us from 8 a.m. to 9 p.m. ET (9 a.m. to 7 p.m. after the June test through August 19).

Phone: 866-756-7346

International: +1-212-713-7789 Email: sat@info.collegeboard.org

Mail: College Board SAT Program, P.O. Box 025505, Miami, FL 33102

# **Table of Contents**

- 1 Introduction
- 1 Using Your QAS Report
- 1 Scoring Your Test
- 1 Learning from Your SAT Experience
- 2 Scoring Your SAT
- 2 Scores Overview
- 2 How to Calculate Your Test Scores
- 2 Get Section and Total Scores
- 4 Answer Key Determine Raw Scores
- 6 Get Cross-Test Scores
- 8 Get Subscores
- 11 Conversion Tables
- 17 The SAT Essay
- 18 Essay Scoring Guide

© 2019 College Board. College Board, Advanced Placement Program, SAT, and the acorn logo are registered trademarks of College Board. PSAT is a trademark owned by College Board. PSAT/NMSQT is a registered trademark of College Board and National Merit Scholarship Corporation.

Visit College Board on the Web: collegeboard.org.

Khan Academy is a registered trademark in the United States and other jurisdictions.

# Introduction

Congratulations on taking the SAT! Your Question-and-Answer Service (QAS) for the April 2019 SAT includes three parts: this guide, which will help you understand your scores; a copy of the test you took; and a customized QAS report that lists these details about each question:

- ▶ answer you gave
- best or correct answer
- question type
- ▶ difficulty level

#### USING YOUR OAS REPORT

- With the report in hand, read each question in your test booklet, then check your results. Look at questions you answered incorrectly to see whether you might have misread the question or mismarked the answer.
- Print your online score report at studentscores.collegeboard.org to keep track of how you did on the different types of questions. This can help you understand your academic strengths and identify areas for improvement.
- If you think you detect errors in how you recorded your answers—for example, a group of questions that you recall answering differently than what you see on the report—you may want to consider ordering a more rigorous form of score verification. See sat.org/verify-scores for more details.
- If you took the optional SAT Essay, view a copy of your essay online at collegeboard.org/viewessay. Take a look at the Essay scoring information on pages 17–18 of this guide to help you interpret your scores.

#### SCORING YOUR TEST

Use the scoring information and score conversion tables on pages 4–16 to verify the score on your test. The scoring worksheets and score conversion tables are specific to the test you took. Don't try to score any other tests using them.

Some students taking the April 2019 SAT took it in digital mode. The conversion tables for digital are on on pages 14–16.

The digital Reading Test, Command of Evidence, Analysis in Science, and Analysis in History/Social Studies conversions are adjusted for mode differences, based on comparability studies. As we continue to administer the SAT Suite digitally, College Board will monitor performance and make needed adjustments to achieve comparable scale scores across testing modes.

### LEARNING FROM YOUR SAT EXPERIENCE

Now that you're familiar with the test, you should have a better sense of the kinds of questions you'll see on the SAT. You're also likely to be more comfortable with the test-taking process, including the time limits. If you're thinking of taking the test again, you should know that on average, students who take the SAT a second time see an increase in their scores. In addition, your test results are a powerful tool for getting personalized instruction to improve your scores. At **satpractice.org** you can access Official SAT Practice on Khan Academy®, where you can use your actual SAT results to receive practice recommendations tailored to help you work on the areas that you need to focus on. Visit **satpractice.org** to learn more.

# Scoring Your SAT

#### **SCORES OVERVIEW**

The SAT provides more information about your learning by reporting more scores than ever before. Each of the SAT Suite of Assessments (SAT, PSAT/NMSOT®, PSAT™ 10, and PSAT™ 8/9) reports test scores and cross-test scores on a common scale. Additionally, subscores provide more diagnostic information. For more details about scores, visit **sat.org/scores**.

#### HOW TO CALCULATE YOUR TEST SCORES

#### Get Set Up

- 1. You'll need the customized QAS report with your answers. You'll also need the answer key (pages 4–5) and conversion tables (pages 11–16) provided in this section
- Using the answer key, count up your total correct answers for each section.You may want to write the number of correct answers for each section at the bottom of that section in the answer key.
- Using your marked-up answer key and the conversion tables, follow the directions on the next few pages to get all of your scores.

#### **GET SECTION AND TOTAL SCORES**

Your total score on the SAT is the sum of your Evidence-Based Reading and Writing section score and your Math section score. To get your total score, you will convert your raw score for each section—the number of questions you got right in that section—into the scaled score for that section, then calculate the total score.

# Calculating Your Evidence-Based Reading and Writing Section Score

Calculate your SAT Evidence-Based Reading and Writing Section score (it's on a scale of 200–800) by first determining your Reading Test score and your Writing and Language Test score. Here's how:

- Use the Answer Key to determine your raw scores (the number of correct answers).
- 2. Go to Raw Score Conversion Table 1: Section and Test Scores on page 11 (if you took the paper test) or page 14 (if you took the digital test). Look in the "Raw Score" column for your raw score, and match it to the number in the "Reading Test Score" column.
- 3. Do the same with Section 2 to determine your Writing and Language Test score.
- 4. Add your Reading Test score to your Writing and Language Test score.
- 5. Multiply that number by 10. This is your Evidence-Based Reading and Writing Section score.

# Calculating Your Math Section Score

Calculate your SAT Math section score (it's on a scale of 200–800), as follows:

- Count the number of correct answers you got on the Math Test No Calculator and the Math Test – Calculator.
- 2. Add the number of correct answers you got on each portion.
- 3. As you did with your Reading and Writing and Language Test scores, go to the Raw Score Conversion Table 1: Section and Test Scores to turn your raw score into your Math section score. Find your raw score in the "Raw Score" column and match it to the number in the same row in the "Math Section Score" column.

# Calculating Your Total Score

Add your Evidence-Based Reading and Writing section score to your Math section score. The result is your total score on the SAT, on a scale of 400-1600.

# Answer Key - Determine Raw Scores

# **Reading Test Answers**

Question #	Correct Answer						
1	А	14	С	27	С	40	В
2	D	15	С	28	Α	41	D
3	Α	16	D	29	С	42	Α
4	С	17	D	30	Α	43	В
5	В	18	В	31	D	44	D
6	С	19	D	32	В	45	С
7	В	20	С	33	С	46	С
8	Α	21	Α	34	С	47	Α
9	D	22	С	35	В	48	D
10	С	23	В	36	D	49	В
11	В	24	D	37	D	50	Α
12	В	25	Α	38	В	51	D
13	A	26	В	39	D	52	Α

Reading Test Raw Score (Number of Correct Answers)

# Writing and Language Test Answers

Question #	Correct Answer						
1	В	12	В	23	С	34	С
2	С	13	Α	24	В	35	В
3	D	14	D	25	В	36	Α
4	С	15	D	26	Α	37	D
5	Α	16	В	27	Α	38	Α
6	D	17	D	28	С	39	Α
7	В	18	С	29	D	40	В
8	С	19	С	30	Α	41	D
9	D	20	В	31	В	42	В
10	В	21	D	32	D	43	С
11	С	22	D	33	Α	44	С

Writing and Language Test Raw Score (Number of Correct Answers)

"U" indicates a question that did not perform as expected and has been removed from scoring.

On test day you may have answered questions in a different order than what you see above. Use the questions and answers online to determine specific answers.

4 K-5OSA08

# Answer Key – Determine Raw Scores (continued)

# Math Test - No Calculator Answers

Question #	Correct Answer						
1	В	5	С	9	С	13	D
2	D	6	В	10	С	14	Α
3	В	7	Α	11	В	15	В
4	Α	8	В	12	Α		

Question #	Correct Answer	
16	2,4,8	
17	2	
18	6	
19	1/2,.5	
20	8	

Math Test – No Calculator Raw Score

(Number of Correct Answers)

# Math Test – Calculator Answers

Question #	Correct Answer						
1	Α	9	С	17	С	25	С
2	С	10	С	18	В	26	D
3	Α	11	В	19	В	27	Α
4	D	12	В	20	Α	28	Α
5	В	13	В	21	Α	29	D
6	В	14	С	22	В	30	D
7	Α	15	Α	23	С		
8	D	16	B	24	R		

Question #	Correct Answer
31	129
32	760
33	6
34	296
35	84
36	8
37	2.75,11/4
38	50

Math Test – Calculator

Raw Score (Number of Correct Answers) "U" indicates a question that did not perform as expected and has been removed from scoring.

On test day you may have answered questions in a different order than what you see above. Use the questions and answers online to determine specific answers.

K-5OSA08 5

#### **GET CROSS-TEST SCORES**

The SAT also reports two cross-test scores: Analysis in History/Social Studies and Analysis in Science. These scores are based on questions in the Reading, Writing and Language, and Math Tests that ask you to think analytically about texts and questions in these subject areas.

Cross-test scores are reported on a scale of 10-40.

# Calculating Your Cross-Test Scores

You can use the cross-test score tables beginning on the next page to calculate your cross-test scores as follows:

- Find the questions in each section that count toward each cross-test score.
   These are shown with a "Y" next to the question number in the tables.
   Refer to your QAS report to see which of those questions you answered correctly on the test, and then check the box for each correct answer.
- 2. Count the number of correct answers for each cross-test area and record that as your raw score for that area.
- 3. Use the conversion table on page 12 (if you took the paper test) or page 15 (if you took the digital test) to determine your scaled score (10-40) for each area.

# Cross-Test Scores Tables - Determine Cross-Test Raw Scores

Y = Counts toward Cross-Test score. On your QAS report, look up every question marked "Y" below to see if you answered it correctly. If so, check off the box for that question below.

		,	ınaıysı	s in Hi	story/	Social	Studie	s (HS	5)						Analy	sis in S	scienc	e (SCI)	1				
R	eadin	g		iting a			ath Tes			th Test - Calculator	R	eadin	g		iting a		Math Test - Calculator					Test - lculator	
1			1	Υ		1			1		1			1			1			1			
2			2	Υ		2			2		2			2			2			2			
3			3	Υ		3			3		3			3			3			3			
4 5			5			4 5			4 5		<u>4</u> 5			4 5			4 5	Y		4 5			
;			6			6			6		6			6			6	-		6			
			7	Υ		7	Υ		7		7			7			7			7			
			8			8	Υ		8		8			8			8			8	Υ	[	
			9	Υ		9			9		9			9			9			9			
)			10			10	Υ		10		10			10			10			10	Υ	[	
1	Υ		11	Υ		11	Υ		11		11			11			11			11			
2	Y		12			12			12		12			12			12			12			
3	Y		13 14			13			13	Υ 🗆	13			13			13			13			
1 5	Y		15			14 15			14 15		14 15			14 15			14 15			14 15			
5	Y		16			16			16		16			16			16	Υ		16			
7	Y		17			17			17		17			17			17			17			
3	Υ		18			18			18		18			18			18			18			
)	Υ		19			19			19		19			19			19			19			
)	Υ		20			20			20		20			20			20			20			
	Υ		21			21					21			21			21	Y					
!			22			22					22	Υ		22			22						
3			23			23					23	Y		23			23						
			24 25			24 25	Υ				<u>24</u> 	Y		24 25			24 25						
;			26			26	ı				26	Y		26			26	Υ					
,			27			27					27	Y		27	Υ		27	-		-			
3			28			28					28	Y		28	Y		28			-			
)			29			29					29	Υ		29	Υ		29	Υ					
)			30			30	Υ				30	Υ		30	Υ		30						
			31			31					31	Υ		31	Υ		31	Υ					
2			32			32					32	Υ		32			32						
	Y		33			33	.,				33			33	Υ		33						
	Y		34			34	Υ				34			34 35			34						
	Y		35 36			35 36					35 36			36			35 36						
-	Y		37			37					37			37			37						
	Y		38			38					38			38			38			-			
	Y		39						•		39			39						•			
	Υ		40								40			40									
	Υ		41								41			41									
2	Υ		42								42			42									
			43								43	Y		43									
			44			1					44	Y		44			J						
;			1								<u>45</u> 46	Y		1									
,			1								46	Y		1									
3			ĺ								48	Y		1									
)			]								49	Υ		]									
)											50	Υ		]									
ı											51	Υ											
2			]								_ 52	Υ		]									

K-50SA08 7

**HSS Raw Score** 

SCI Raw Score

## **GET SUBSCORES**

Subscores provide more detailed information about your strengths in specific areas within literacy and math.

Subscores are reported on a scale of 1–15.

- The Command of Evidence subscore is based on questions from both the Reading Test and the Writing and Language Test that ask you to interpret and use evidence found in a wide range of passages and informational graphics, such as graphs, tables, and charts.
- The Expression of Ideas subscore is based on questions from the Writing and Language Test that focus on topic development, organization, and rhetorically effective use of language.
- The Words in Context subscore is based on questions from both the Reading Test and the Writing and Language Test that address the meaning in context of words/phrases and rhetorical word choice.
- The Standard English Conventions subscore is based on questions from the Writing and Language Test that focus on sentence structure, usage, and punctuation.
- ► The **Heart of Algebra** subscore is based on questions from the Math Test that focus on linear equations and inequalities.
- The Problem Solving and Data Analysis subscore is based on questions from the Math Test that focus on quantitative reasoning, the interpretation and synthesis of data, and solving problems in rich and varied contexts.
- ▶ The Passport to Advanced Math subscore is based on questions from the Math Test that focus on topics central to the ability of students to progress to more advanced mathematics, such as understanding the structure of expressions, reasoning with more complex equations, and interpreting and building functions.

# Calculating Your Subscores

You can use the subscore tables beginning on the next page to calculate your subscores as follows:

- Find the questions that count toward each subscore. These are shown with a "Y" next to the question number in the tables. Refer to your QAS report to see which of those questions you answered correctly on the test, and then check the box for each correct answer.
- Count the number of correct answers for each area and record that as your raw score for that area.
- 3. Finally, use the conversion table on page 13 (if you took the paper test) or page 16 (if you took the digital test) to determine your scaled score (1–15) for each area.

# Subscores Tables – Determine Subscore Raw Scores

Y = Counts toward subscore. On your QAS report, look up every question marked "Y" to see if you answered it correctly. If so, check off the box for that question.

(	Comn		of Evi OE)	dence		Expr	ession of (EOI)	flde	eas			Words in Context (WIC)				Standard English Conventions (SEC)					
R	eadin	ıg	1	iting and		Readin			ng a gua		R	eadir	ng		iting a		Reading			ing a	
1			1			1	1		Υ		1			1	Υ		1	1	1		
2			2	Υ		2	2		Υ		2			2			2		2		
3			3			3	3	$\perp$	Υ		3	Υ		3			3	3	3		
4		_	4			_4	4				4			4			_4		4	Υ	
5	Υ		5			5	5				5			5			5		5	Y	
6 7			6 7	Υ		<u>6</u> 7	6 7		Υ		6 7			6 7			7		5	Υ	
8	Υ		8	<u> </u>		8	8		<u>'</u>		8			8			8		3	Υ	
9			9			9	9	_	Υ		9			9	Υ		9	Ç	-		
10			10			10	10	)			10	Υ		10			10	1	0	Υ	
11			11			11	11	-	Υ		_11_			11			11	1			
12			12		_	12	12				12		_	12			12	1	_	Υ	
13			13	Υ		13	13		Υ Υ		13	Y Y	-	13			13	1			
14 15			14 15			14	14		Υ	Ш_	<u>14</u> 15	Y		14 15			14 15	1	4	Υ	
16			16	Υ		16	16	_	Υ		16			16			16		6	•	
17	Υ		17			17	17	-			17			17			17	1	_	Υ	
18			18			18	18	3	Υ		18			18	Υ		18	1	8		
19	Υ		19			19	19	)	Υ		_19			19			19	1	9		
20			20				20				20			20			_20	2		Υ	
21			21			21	21		Υ		21			21	Y		21	2			
22			22			22	22							22			22	2	2	Y	<del>-</del>
24			24			24	24				24			24			24		4	Y	一
25			25			25	25	-			25			25			25		5	Υ	
26			26			26	26	5			26			26			26	2	6	Υ	
27			27			27	27	7	Υ		_27			27	Υ		_27	2			
28			28			28	28		Υ		_28	Υ		28			28	2			
29			29	V		29	29		Υ			Υ		29	Υ		29		9		
30 31	Υ		30			30	30	_	Y		30 31			30			30	3	0		
32	Υ		32			32	32	-			32			32			32	3		Υ	
33	T.		33			33	33	_	Υ		33			33			33	3		•	
34			34	Υ		34	34	1	Υ		34			34			34		4		
35			35			35	35	5			_35	Υ		35			35	3	5	Υ	
36			36	Υ		36	36		Υ		_36_		_	36			36		6		_
37			37			37	37	-			37	Υ		37			37	3		Υ	
38 39			38 39			38	38	_	Υ		38 39			38			38		9	Υ	
40			40			40	40	-			40			40			40		0	Y	
41	Υ		41			41	41		Υ		41			41	Υ		41	4	_		
42			42			42	42		Υ		42			42	Υ		42		2		
43			43			43	43				43			43			43		.3	Υ	
44	Υ		44			44	44	1	Υ		_44			44			44	4	4		
45						45					45			-			45				
46 47	Υ		-			46					<u>46</u> 47	Υ		1			46 47				
48	Y					48					47			1			48				
49	i i		1			49					49	Υ		1			49				
50						50					50						50				
51						51					51						51				
52			j			52					_ 52			]			52				
	CC	)E Ra	w Sc	ore		EO	I Raw S	cor	e			W	IC Ra	w Sc	ore		SE	C Raw	Sco	re	

K-5OSA08

# Subscores Tables – Determine Subscore Raw Scores (continued)

Y = Counts toward Subscore. On your QAS report, look up every question marked "Y" to see if you answered it correctly. If so, check off the box for that question.

	Не	Algel DA)	bra				lem S a Ana						Adva (PAM)		
	:h Te:  culat	 	th Te Calcu			th Te			th Test – Calculator			th Te Icula	 	th Te	
1	Υ	1	Υ		1			1			1		1		
2		2			2			2			2		2	Υ	
3		3	Υ		3			3			3	Υ	3		
4		4	Υ		4	Υ		4			4		4		
5		5			5	Υ		5			5		5	Υ	
6		6	Υ		6			6			6	Υ	6		
7	Υ	7			7			7			7		7	Υ	
8		8			8	Υ		8			8		8	Υ	
9		9	Υ		9	Υ		9			9		9		
10	Υ	10			10			10			10		10	Υ	
11		11			11			11			11	Υ	11		
12	Υ	12			12			12			12		12	Υ	
13	Υ	13	Υ		13			13			13		13		
14		14			14	Υ		14			14		14		
15	Υ	15			15			15			15		15	Υ	
16		16			16			16			16	Υ	16	Υ	
17		17			17			17			17	Υ	17	Υ	
18		18	Υ		18	Υ		18			18		18		
19		19	Υ		19	Υ		19			19		19		
20		20			20			20			20	Υ	20		
21					21	Υ					21				
22	Υ				22						22				
23					23						23				
24					24	Υ					24				
25					25	Υ					25				
26	Υ				26						26				
27	Υ				27						27				
28					28	Υ				_	28				
29					29	Υ					29				
30					30	Υ					30				
31	Υ				31					_	31				
32					32	Υ					32				
33	Υ				33						33		1		
34					34	Υ					34				
35					35						35				
36					36			1		_	36	Υ	1		
37		1			37	Υ		1		_	37		1		
38		1			38	Υ		1		_	38		1		

HOA Raw Score PSD Raw Score PAM Raw Score

10 K-50SA08

#### **CONVERSION TABLES**

# Raw Score Conversion - Section and Test Scores (Paper Test)

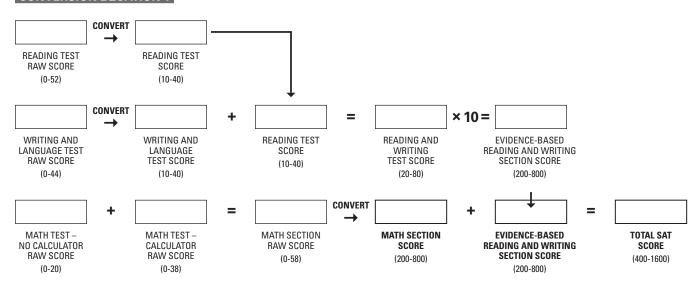
#### Section and Test Scores

#### RAW SCORE CONVERSION TABLE 1

Raw Score (# of correct answers)	Math Section Score	Reading Test Score	Writing and Language Test Score	Raw Score (# of correct answers)	Math Section Score	Reading Test Score	Writing and Language Test Score
0	200	10	10	30	530	26	26
1	200	10	10	31	530	26	27
2	210	10	10	32	540	27	28
3	220	10	11	33	550	27	28
4	240	11	11	34	550	28	29
5	250	12	12	35	560	28	29
6	260	13	13	36	570	29	30
7	280	13	14	37	580	29	31
8	290	14	15	38	590	30	31
9	300	15	15	39	590	30	32
10	310	15	16	40	600	31	33
11	330	16	16	41	610	31	34
12	340	17	17	42	620	32	36
13	350	17	17	43	630	32	38
14	360	18	18	44	640	33	40
15	370	18	18	45	650	34	
16	390	19	19	46	660	34	
17	400	19	19	47	670	35	
18	410	19	20	48	680	36	
19	420	20	20	49	690	37	
20	430	20	21	50	700	38	
21	450	21	21	51	710	39	
22	460	21	22	52	720	40	
23	470	22	22	53	740		
24	480	23	23	54	750		
25	490	23	23	55	770		
26	500	24	24	56	780		
27	510	24	24	57	790		
28	510	25	25	58	800		
29	520	25	26				

#### Section and Test Scores

#### **CONVERSION EQUATION 1**



K-50SA08 11

# Raw Score Conversion - Cross-Test Scores (Paper Test)

# **Cross-Test Scores**

#### RAW SCORE CONVERSION | TABLE 2

Raw Score (# of correct answers)	Analysis in History/Social Studies Cross-Test Score	Analysis in Science Cross-Test Score	Raw Score (# of correct answers)	Analysis in History/Social Studies Cross-Test Score	Analysis in Science Cross-Test Score
0	10	10	18	24	25
1	10	10	19	25	25
2	11	11	20	26	26
3	12	12	21	26	27
4	13	13	22	27	28
5	14	14	23	28	28
6	15	15	24	28	29
7	16	16	25	29	30
8	17	17	26	30	31
9	18	18	27	31	31
10	19	18	28	32	32
11	19	19	29	33	33
12	20	20	30	34	33
13	21	21	31	35	34
14	22	22	32	36	35
15	22	22	33	37	36
16	23	23	34	39	38
17	24	24	35	40	40

# **Cross-Test Scores**

#### **CONVERSION EQUATION 2**

CONVERT

ANALYSIS IN HISTORY/
SOCIAL STUDIES
RAW SCORE
(0-35)

CONVERT

ANALYSIS IN SCIENCE
RAW SCORE
(0-35)

CONVERT

ANALYSIS IN SCIENCE
RAW SCORE
(0-35)

ANALYSIS IN SCIENCE
RAW SCORE
(0-35)

(10-40)

12 K-50SA08

# Raw Score Conversion - Subscores (Paper Test)

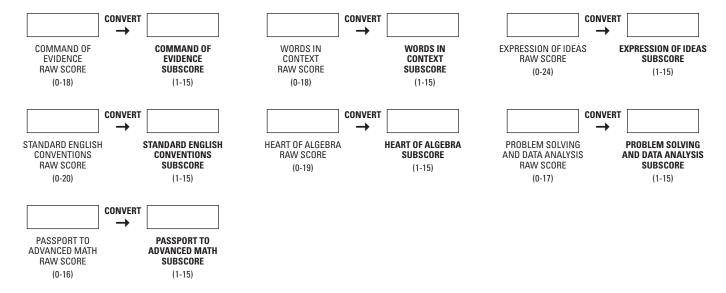
#### Subscores

#### RAW SCORE CONVERSION TABLE 3

Raw Score (# of correct answers)	Expression of Ideas	Standard English Conventions	Heart of Algebra	Problem Solving and Data Analysis	Passport to Advanced Math	Words in Context	Command of Evidence
0	1	1	1	1	1	1	1
1	1	1	1	1	2	1	2
2	2	1	2	1	3	1	3
3	2	2	3	3	5	1	4
4	3	2	4	4	6	2	4
5	4	3	4	5	7	3	5
6	4	4	5	7	7	3	6
7	4	4	6	8	8	4	6
8	5	5	6	9	9	5	7
9	5	5	7	9	9	5	7
10	6	6	8	10	10	6	8
11	6	6	8	11	11	7	8
12	7	7	9	12	11	8	9
13	7	8	9	12	12	9	10
14	8	9	10	13	13	10	11
15	8	9	10	14	14	11	11
16	9	10	11	15	15	12	12
17	9	11	12	15		13	14
18	10	12	13			15	15
19	10	13	15				
20	11	15					
21	12						
22	12						
23	13						
24	15						

#### Subscores

#### **CONVERSION EQUATION 3**



K-5OSA08

# Raw Score Conversion - Section and Test Scores (Digital Test)

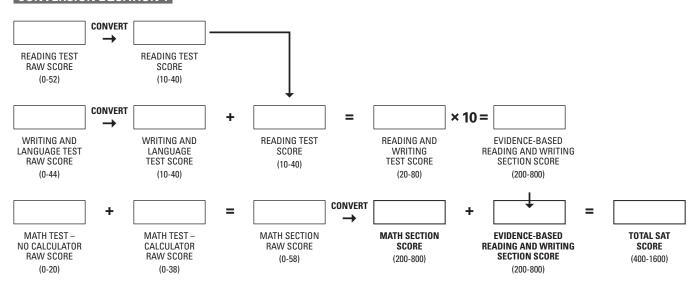
# Section and Test Scores

#### **RAW SCORE CONVERSION TABLE 1**

Raw Score (# of correct answers)	Math Section Score	Reading Test Score	Writing and Language Test Score	Raw Score (# of correct answers)	Math Section Score	Reading Test Score	Writing and Language Test Score
0	200	10	10	30	530	25	26
1	200	10	10	31	530	25	27
2	210	10	10	32	540	26	28
3	220	10	11	33	550	26	28
4	240	11	11	34	550	27	29
5	250	12	12	35	560	27	29
6	260	13	13	36	570	28	30
7	280	14	14	37	580	28	31
8	290	15	15	38	590	29	31
9	300	15	15	39	590	30	32
10	310	16	16	40	600	30	33
11	330	16	16	41	610	31	34
12	340	17	17	42	620	31	36
13	350	17	17	43	630	32	38
14	360	17	18	44	640	32	40
15	370	18	18	45	650	33	
16	390	18	19	46	660	34	
17	400	18	19	47	670	35	
18	410	19	20	48	680	36	
19	420	19	20	49	690	37	
20	430	20	21	50	700	37	
21	450	20	21	51	710	39	
22	460	20	22	52	720	40	
23	470	21	22	53	740		
24	480	22	23	54	750		
25	490	22	23	55	770		
26	500	23	24	56	780		
27	510	23	24	57	790		
28	510	24	25	58	800		
29	520	24	26				

#### Section and Test Scores

#### **CONVERSION EQUATION 1**



14 KXOS330

# Raw Score Conversion – Cross-Test Scores (Digital Test)

# **Cross-Test Scores**

#### RAW SCORE CONVERSION | TABLE 2

Raw Score (# of correct answers)	Expression of Ideas	Standard English Conventions	Heart of Algebra	Problem Solving and Data Analysis	Passport to Advanced Math	Words in Context	Command of Evidence
0	1	1	1	1	1	1	1
1	1	1	1	1	2	1	2
2	2	1	2	1	3	1	3
3	2	2	3	3	5	1	4
4	3	2	4	4	6	2	4
5	4	3	4	5	7	3	5
6	4	4	5	7	7	3	5
7	4	4	6	8	8	4	6
8	5	5	6	9	9	5	6
9	5	5	7	9	9	5	7
10	6	6	8	10	10	6	7
11	6	6	8	11	11	7	8
12	7	7	9	12	11	8	9
13	7	8	9	12	12	9	9
14	8	9	10	13	13	10	10
15	8	9	10	14	14	11	11
16	9	10	11	15	15	12	12
17	9	11	12	15		13	13
18	10	12	13			15	15
19	10	13	15				
20	11	15					
21	12						
22	12						
23	13						
24	15				<u> </u>		

# **Cross-Test Scores**

#### **CONVERSION EQUATION 2**

CONVERT

NALYSIS IN HISTORY/
SOCIAL STUDIES

ANALYSIS IN HISTORY
SOCIAL STUDIES

ANALYSIS IN HISTORY/ SOCIAL STUDIES RAW SCORE (0-35) ANALYSIS IN HISTORY/ SOCIAL STUDIES SUBSCORE (10-40) ANALYSIS IN SCIENCE RAW SCORE (0-35)

E ANALYSIS IN SCIENCE SUBSCORE (10-40)

KXOS330 15

# Raw Score Conversion - Subscores (Digital Test)

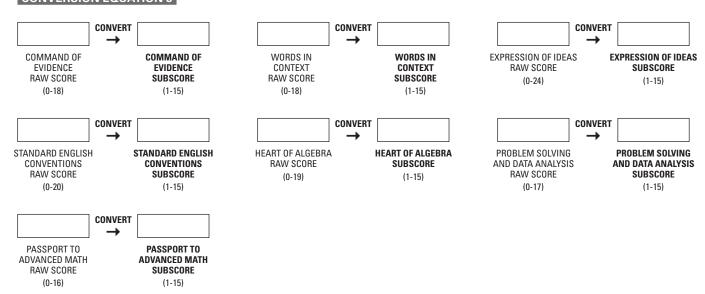
#### Subscores

#### RAW SCORE CONVERSION TABLE 3

Raw Score (# of correct answers)	Analysis in History/Social Studies Cross-Test Score	Analysis in Science Cross-Test Score	Raw Score (# of correct answers)	Analysis in History/Social Studies Cross-Test Score
0	10	10	18	23
1	11	11	19	24
2	12	12	20	25
3	12	13	21	26
4	13	14	22	26
5	14	15	23	27
6	15	16	24	28
7	16	16	25	29
8	17	17	26	29
9	17	17	27	30
10	18	18	28	31
11	19	19	29	32
12	19	19	30	33
13	20	20	31	34
14	21	21	32	35
15	21	22	33	37
16	22	23	34	38
17	23	23	35	40

#### Subscores

#### **CONVERSION EQUATION 3**



# THE SAT ESSAY

The SAT Essay assesses reading, analysis, and writing skills. It's optional and given at the end of the SAT. Essays are evaluated for demonstrated comprehension of a source text, quality of analysis, and quality of writing. See the Essay Scoring Guide on pages 18 and 19 for more information.

- ▶ Total questions: 1 prompt, with points to consider and directions
- ▶ 1 passage
- Time allotted: 50 minutes to read and analyze the passage and to develop a written response

On the SAT Essay, you're asked to demonstrate college- and career-readiness proficiency in **reading**, **analysis**, and **writing** through comprehending a high-quality source text, producing a cogent and clear written analysis of that text, and supporting that analysis with critical reasoning and evidence drawn from the source. The Essay prompt doesn't ask you to take a stand on the author's point of view but instead to analyze how the author builds a persuasive argument.

Your essay will receive three scores, each on a scale of 2-8:

- Reading: Demonstrated comprehension of the passage, its main ideas, and its important details.
- Analysis: Demonstrated understanding of the analytical task, and effective analysis of the author's use of evidence, reasoning, and/or stylistic or persuasive elements (and/or features of your own choice).
- 3. Writing: Communication of information and ideas in a structured, cohesive manner, using precise language and a variety of sentence structures and showing a command of the conventions of standard written English.

Your Essay scores aren't combined with each other or with any other scores on the SAT. (They don't, for instance, affect the Evidence-Based Reading and Writing section score or the total test score.)

## **ESSAY SCORING GUIDE**

Reading

Score

ADVANCED: The response demonstrates thorough comprehension of the source text.

> The response shows an understanding of the text's central idea(s) and of most important details and how they interrelate, demonstrating a comprehensive understanding of the text.

The response is free of errors of fact or interpretation with regard to the text.

The response makes skillful use of textual evidence (quotations, paraphrases, or both), demonstrating a complete understanding of the source text.

#### **Analysis**

ADVANCED: The response offers an insightful analysis of the source text and demonstrates a sophisticated understanding of the analytical

The response offers a thorough, well-considered evaluation of the author's use of evidence, reasoning, and/or stylistic and persuasive elements, and/or feature(s) of the student's own choosing.

The response contains relevant, sufficient, and strategically chosen support for claim(s) or point(s) made.

The response focuses consistently on those features of the text that are most relevant to addressing the task.

#### Writing

ADVANCED: The response is cohesive and demonstrates a highly effective use and command of language.

The response includes a precise central claim.

The response includes a skillful introduction and conclusion. The response demonstrates a deliberate and highly effective progression of ideas both within paragraphs and throughout the essay.

The response has a wide variety in sentence structures. The response demonstrates a consistent use of precise word choice. The response maintains a formal style and objective tone.

The response shows a strong command of the conventions of standard written English and is free or virtually free of errors.

3 **PROFICIENT**: The response demonstrates effective comprehension of the source text.

> The response shows an understanding of the text's central idea(s) and important details.

> The response is free of substantive errors of fact and interpretation with regard to the text.

The response makes appropriate use of textual evidence (quotations, paraphrases, or both), demonstrating an understanding of the source text.

**PROFICIENT**: The response offers an effective analysis of the source text and demonstrates an understanding of the analytical task.

The response competently evaluates the author's use of evidence, reasoning, and/or stylistic and persuasive elements, and/or feature(s) of the student's own choosing.

The response contains relevant and sufficient support for claim(s) or point(s) made.

The response focuses primarily on those features of the text that are most relevant to addressing the task.

PROFICIENT: The response is mostly cohesive and demonstrates effective use and control of language.

The response includes a central claim or implicit controlling idea.

The response includes an effective introduction and conclusion.

The response demonstrates a clear progression of ideas both within paragraphs and throughout the essav.

The response has variety in sentence structures. The response demonstrates some precise word choice. The response maintains a formal style and objective tone.

The response shows a good control of the conventions of standard written English and is free of significant errors that detract from the quality of writing.

## ESSAY SCORING GUIDE, continued

# Score Reading Analysis Writing

2 PARTIAL: The response demonstrates some comprehension of the source text

The response shows an understanding of the text's central idea(s) but not of important details.

The response may contain errors of fact and/or interpretation with regard to the text.

The response makes limited and/or haphazard use of textual evidence (quotations, paraphrases, or both), demonstrating some understanding of the source text.

PARTIAL: The response offers limited analysis of the source text and demonstrates only partial understanding of the analytical task.

The response identifies and attempts to describe the author's use of evidence, reasoning, and/or stylistic and persuasive elements, and/or feature(s) of the student's own choosing, but merely asserts rather than explains their importance.

Or one or more aspects of the response's analysis are unwarranted based on the text.

The response contains little or no support for claim(s) or point(s) made.

The response may lack a clear focus on those features of the text that are most relevant to addressing the task. PARTIAL: The response demonstrates little or no cohesion and limited skill in the use and control of language.

The response may lack a clear central claim or controlling idea or may deviate from the claim or idea over the course of the response.

The response may include an ineffective introduction and/or conclusion. The response may demonstrate some progression of ideas within paragraphs but not throughout the response.

The response has limited variety in sentence structures; sentence structures may be repetitive.

The response demonstrates general or vague word choice; word choice may be repetitive. The response may deviate noticeably from a formal style and objective tone.

The response shows a limited control of the conventions of standard written English and contains errors that detract from the quality of writing and may impede understanding.

 INADEQUATE: The response demonstrates little or no comprehension of the source text.

The response fails to show an understanding of the text's central idea(s), and may include only details without reference to central idea(s).

The response may contain numerous errors of fact and/or interpretation with regard to the text.

The response makes little or no use of textual evidence (quotations, paraphrases, or both), demonstrating little or no understanding of the source text. INADEQUATE: The response offers little or no analysis or ineffective analysis of the source text and demonstrates little or no understanding of the analytic task.

The response identifies without explanation some aspects of the author's use of evidence, reasoning, and/or stylistic and persuasive elements, and/or feature(s) of the student's choosing.

Or numerous aspects of the response's analysis are unwarranted based on the text.

The response contains little or no support for claim(s) or point(s) made, or support is largely irrelevant.

The response may not focus on features of the text that are relevant to addressing the task.

The response offers no discernible analysis (e.g., is largely or exclusively summary).

**INADEQUATE:** The response demonstrates little or no cohesion and inadequate skill in the use and control of language.

The response may lack a clear central claim or controlling idea.

The response lacks a recognizable introduction and conclusion.

The response does not have a discernible progression of ideas.

The response lacks variety in sentence structures; sentence structures may be repetitive. The response demonstrates general and vague word choice; word choice may be poor or inaccurate. The response may lack a formal style and objective tone.

The response shows a weak control of the conventions of standard written English and may contain numerous errors that undermine the quality of writing.



# Show up ready on test day.

The best way to get ready for the SAT is here for everyone—Official SAT® Practice from the College Board and Khan Academy®. It's free, personalized, and the only online practice tool from the makers of the test. It's the best way to prepare, period. Sign up today.







136087-126369 • RDO519E.6 • Printed in U.S.A.

