"CARTWRIGHT"CONVERTIBLE FIREPLACE

FA928500TX-Mission Oak

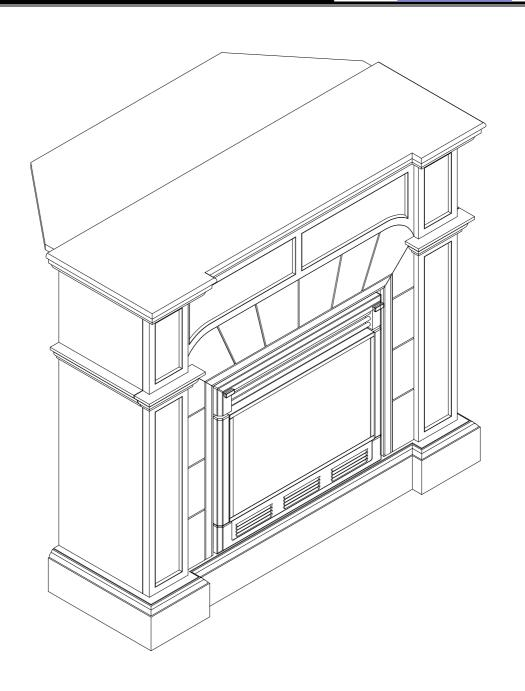
FA928600TX-IVORY

FA928700TX-ESPRESSO

ASSEMBLY INSTRUCTION



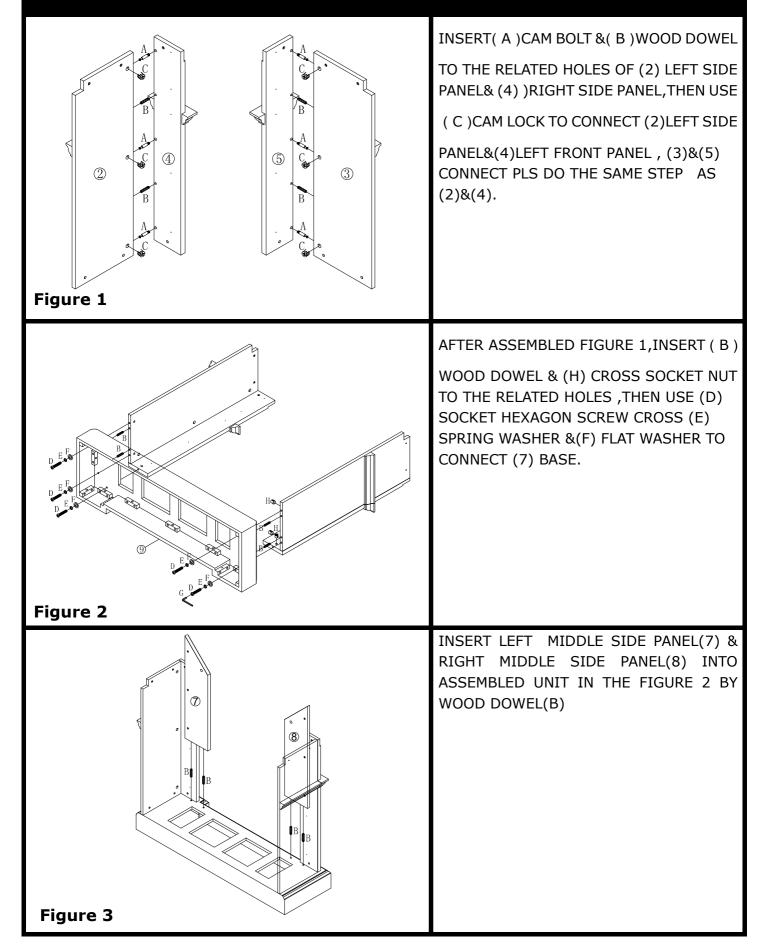
For assistance with assembly contact: Southern Enterprises Inc. Customer Service 1-800-633-5096 <u>service@seidal.com</u> <u>www.seidal.com</u>



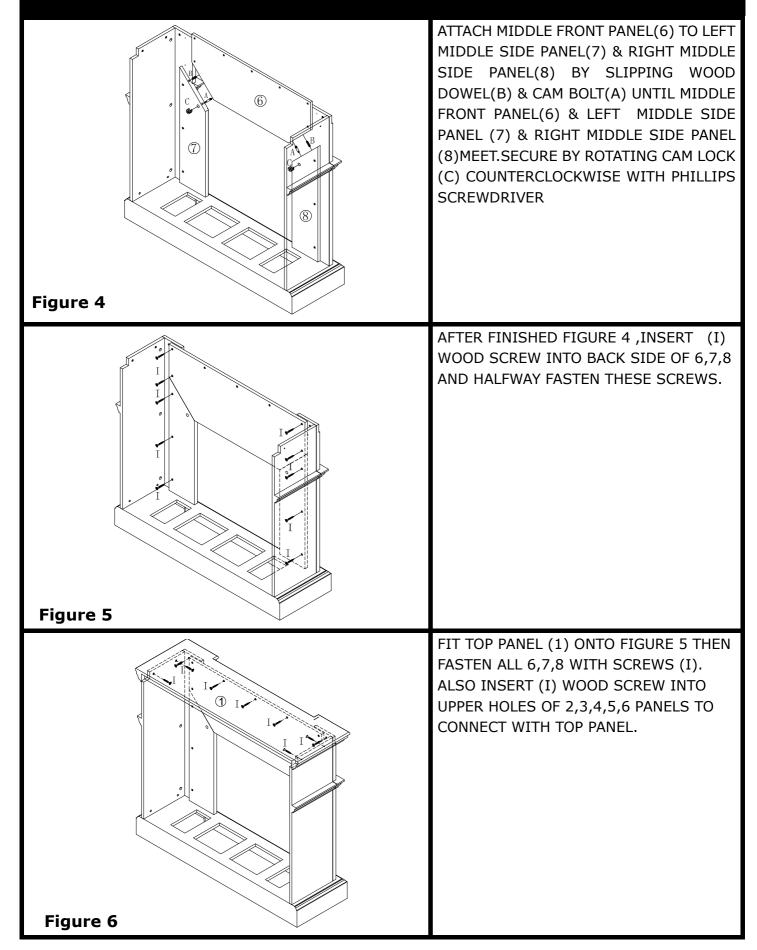
## "CARTWRIGHT"CONVERTIBLE FIREPLACE Parts List Please review all parts and hardware before disposing of any packaging. Call Customer Service if missing hardware. Do not return to store/retailer. Screws shown in actual size. Using a screw that is too long will cause damage. Before beginning assembly, separate each type of screw. Carefully study the screw diagrams below. You may receive extra hardware with your unit. Α В Quantity Quantity Of 8 Of 14 WOOD DOWEL CAM BOLT С D Quantity Quantity of 6 of 8 CAM LOCK SOCKET HEXAGON BOLT Ε F Quantity Quantity of 6 of 6 FLAT WASHER SPRING WASHER G н Quantity Quantity of 6 of 1 ALLEN WRENCH CROSS SOCKET NUT Т J Quantity Quantity ATTITUTA & Example of 23 of 6 WOOD SCREW WOOD SCREW

"CARTWRIGHT"CONVERTIBLE FIREPLACE				
Parts List Please review all parts and hardware before disposing of any packaging. Call Customer Service if missing hardware. Do not return to store/retailer. Using a screw that is too long will cause damage. Before beginning assembly, separate each type of screw. Carefully study the screw diagrams below. You may receive extra hardware with your unit.				
(1) Quantity of 1	(2) Quantity of 1			
TOP PANEL	LEFT SIDE PANEL			
(3) Quantity of 1	(4) Quantity of 1			
RIGHT SIDE PANEL	LEFT FRONT PANEL			
(5) Quantity of 1	(6) Quantity of 1			
RIGHT FRONT PANEL	MIDDLE FRONT PANEL			
(7) Quantity of 1	(8) Quantity of 1			
LEFT MIDDLE SIDE PANEL	RIGHT MIDDLE SIDE PANEL			
(9) Quantity of 1	(10) Quantity of 1			
BASE	CORNER TOP PANEL			
(11) Quantity of 2	(12) Quantity of 1			
INSERT FIXED BAR	INSERT (sold in a separate box)			
<b>Care and Cleaning Instructions:</b> Before using, wipe with a clean, dry cloth. Periodically apply furniture wax to renew the finish . Avoid rubbing or scratching the surface with rough or abrasive objects. For replacement parts or questions, please	Call Customer Service at 1-800-633-5096 Do not return product to store, please call Manufacturer for assistance, questions or Parts.			
Assembly Tool Required No.2 Phillips Screwdriver (Not Included)				

## "CARTWRIGHT"CONVERTIBLE FIREPLACE Assembly Instructions



## "CARTWRIGHT"CONVERTIBLE FIREPLACE Assembly Instructions



## "CARTWRIGHT"CONVERTIBLE FIREPLACE Assembly Instructions

Figure 7	PUSH SUPPORT WOOD SLIDE TO LET THE CORNER PANEL PARALLEL WITH THE TOP PANEL. USING 6 SMALL WOOD SCREWS (J) FASTEN PRE-INSTALLED HINGES WITH CORNER PANEL (10).
Figure 8	PUSH (12) INSERT TO THE RELATED PLACE OF MAIN BODY ,THEN INSERT (I)WOOD SCREW THROUGH (11)INSERT FIXED BAR TO LOCK TIGHTLY.
Figure 9	

Parts Replacement Form			
Customer Information	1		
Name			
Address			
City/State/Zip Code			
Phone Number			
Please indicate where	you purchased this ite	m: Store/Website/Catalog	
Please indicate color/s	size/style number:		
Style No F	Parts Letter	Parts Description	Quantity Needed

Please immediately examine this product carefully. Any request for missing parts or damage replacement must be received within 90 days of your receipt of the product. Replacement, if available, will be honored within this time frame. Parts will not be available for items arriving fully assembled. We do not recommend modifying product(s) and we are not responsible for any damages due to product modification(s). If damages or missing parts are not reported within 90 days of your receipt, we are under no obligation to provide parts or replacement merchandise.

Please contact Southern Enterprises at 800-633-5096 or in Dallas 972-869-0111/ 9am – 4pm Mon-Fri Central time if you have product issues or email us at service@seidal.com. Please ask for customer service representative for issues involving damages or replacement parts. Please ask for technical assistance representative for any issues with product and assembly/construction.

Please contact the retailer that you purchased from for returns.



Customer Service 1-800-633-5096 service@seidal.com Southern Enterprises, Inc. 600 Freeport Parkway, Suite 200 Coppell, Texas 75019