

Steps to Success: Writing a Winning



Statement of Purpose

For students in the science, technology, engineering, and math (STEM) fields.



Personal Statement (PS) vs. Statement of Purpose (SP)



UCLA GRADUATE DIVISION



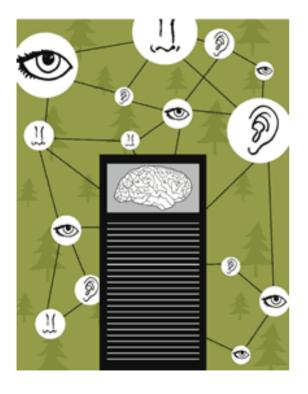
Personal Statement (PS)

One way to think about PS is that, in general, **undergraduate** programs are interested in you as a person and what you may offer to enrich their overall university community.





Statement of Purpose (SP)



SP describes your "brain," the scientist you have become and will grow to be. You are now the scientist and any personal information should be related to your scientific approach and how you will enrich the scientific world.



Becoming a Scientist

Your Research Is Your Purpose



Avoid Childhood Kindergarten-High School



"The big questions — how to control a cell's function, how to interfere with a cell becoming a cancer, how to stop heart disease — are still out there to be answered. The key is bringing fresh ideas along with new tools and technologies to the same old problems."

-Mike Teitell, Pathology and Laboratory Medicine



Who Reads Your Application?

Each department has its own review process.

Science Faculty: Your future community.



"When you recognize your interdependence and changing nature, you no longer see yourself as separate from another person, and this is the foundation for building stronger communities."

-Susan Smalley, Neuropsychiatric Institute



Who Should Proofread Your Application?



"Nanotechnology is in our watches, cars, hospitals and it shuffles information around. But it's also about therapies and new ideas — the next big thing that's going to change the world in 20 years."

—Jim Gimzewski, Chemistry and Biochemistry

- Advisors and Professors
- Faculty letter writers
- People from different disciplines
- Each other:

The stronger they are, the stronger you are.



WRITING STRATEGIES



Trust Yourself & Dream

Celebrate your work in your SP!


This the fun part.

UCLA GRADUATE DIVISION



Imagine

- The "Wow" Factor
- Did an article or book inspire you?
- Read the faculty's research, then contact them.



An artist's impression of a supermassive black hole at the center of a galaxy. (NASA/MAXIM)



Andrea Ghez, Astronomer, answered one of astronomy's more important question by reporting that a monstrous black hole resides at the center of the Milky Way galaxy.

UCLA GRADUATE DIVISION



Be Free



Free Write

Do not expect your first SP draft to be perfect. Keep writing, put it away for a few days, and edit later.





Tooting Your Own Horn

Now you decide not to tell anyone?



UCLA GRADUATE DIVISION



Format / Content

- You must think of yourself as a **scientist**.
- Every paragraph should somehow be related to your research area, interest, experience, and future.





Metaphors/Themes to Link Ideas

- Let images that flow throughout your SP.
 - Steps to Success...
 - The chemical structure of water...
 - Themes
 - Linked Images

All should be related to your interests and research



Personal Information

- Personal information should be minimized, if not eliminated, if not relevant to research.
- Do not compare the content of your SP with friends applying to social sciences, humanities, law, medicine and health related programs.





Extenuating Circumstances

"Extenuating circumstances that may have resulted in less than ideal academic credentials for graduate school."

Dr. Liza Cariaga-Lo, Assistant Dean, Yale Graduate School of Arts and Sciences

http://career.berkeley.edu/Article/041112b-so.stm





Spin ~ Spin ~ Spin

• Make what is negative positive.



UCLA GRADUATE DIVISION



What to Include


Weak vs. Strong



UCLA GRADUATE DIVISION



Avoid Excuses



I had to work two jobs to support my family because my father was injured. My grades suffered.

NOTE: Someone always has a more painful story.



Better but...

I maintained a B+ average while working in Dr. Sprout's botany laboratory despite having to work forty hours a week as a waitress to support my family.





Yawn Effect

I love science. I love to study it, to breath it, to be it. Science is the foundation for all that we are. I have worked long hours pursuing my goal to become a Ph.D.

NOTE: Don't tell me you are passionate and a hard worker, show me how you are and what you did.





Content

- What is the **purpose** of your graduate study?
- **Specialized** areas of interest? Who did you work with, what did you do: internships, projects, employment, research and publications?
- What **skills** do you have: using, testing, designing or researching equipment?
- Future goals?
- Tailor to Dept: What makes you uniquely suited for this particular department, this <u>specific institution</u>?



Include Future Faculty & Fields

- Including faculty with whom you want to work, this shows you have done your homework.
- Contact faculty before you apply to build a relationship.
- Mention a few fields/areas that you are interested in.
- Write specifically for a department: you do not want an overly a general statement.



Strategy: <u>Summarize</u> Poster Abstracts

One paragraph per abstract

- Explain why your work is important set the context and preempt the question "So what?"
- **Describe the objective(s) of your work.** What are *you* adding to current knowledge?
- **Briefly** explain the methods. This should <u>not</u> be a major focus of your abstract.
- Succinctly state results, conclusions, and recommendations. This is what most people want to know. Do not say "We present the results of our study and recommendations for action" tell them what you found and recommend!

http://www.ncsu.edu/project/posters/NewSite/EffectiveAbstract.html



Follow the Rules

- Fill out forms <u>completely</u> before giving them to your professors, provide them with stamped envelope.
- Do not exceed the word limit.
- Single space is fine.
- 2 pages should be your target length.



What happens when...



Rushed

Tired





Trying to Impress

Please Don't Hurt Your Thesaurus



What you can do to a cloud... The (potentially dreaded) Prepositional Phrase: PASSIVE VOICE

- Around the cloud
- About the cloud
- Of the cloud
 - Of
 - Of
 - Of





The "I" Factor



Do not over use "I": we already know it is your SoP.

UCLA GRADUATE DIVISION



Yadda, Yadda, Yadda

Platitudes & Clichés

I want to cure cancer. Knowledge is power.

Quotes & Passages

Social sciences and humanities applicants overuse this strategy (i.e., passages from Shakespeare and the Bible).

Contractions

Avoid in informal writing: don't, can't, won't

Colloquialisms & Email Speak
 The kids in my family. Like, you know....LOL.



Do Not Assume Knowledge

of (all things) Acronyms

Always spell out the first reference

University of California, Los Angeles (UCLA)

NYU, NB, CSU, FBI, NASA, DOD, NSF, NIH, ASAP



Help Each Other

Each One, Reach One, Teach One!



UCLA GRADUATE DIVISION



UNLOCK: Writer's Block

- Pretend you are writing about a friend.
- Email your SP to a friend.



• Ask a friend to give you an artificial time limit.



Auditory Assistance

READ OUT LOUD

Start with your last sentence then proceed to the beginning of your SP.

You will often hear your errors.

Try not to stop while you are reading, jot down notes, and make corrections later.



Be patient: This is difficult, but useful tool.

UCLA GRADUATE DIVISION



Print, Edit, Recycle, Repeat

- Always print out your essay.
- Double space.

UCLA GRADUATE DIVISION



• Edit your SP with pen in hand.



BE NICE TO YOUR FACULTY

- Please, please, do not present faculty with messy and incomplete drafts.
- Present a package that reflects you: The Professional.



Professors of excellence – Arnold Scheibel, Susan McClary, Ivan Szelenyi, Kris Gutierrez and Utpal Banerjee.



The First & Final Words



• Each university, department, program and person is different.

Ultimately, you have to decide.

UCLA GRADUATE DIVISION



Research Websites

Great UC Search Engines

- UC Irvine's Summer Research (go to "off-campus") http://urop.uci.edu
- UC Experts by Campus

http://www.universityofcalifornia.edu/news/spanishexperts/subjects/agr iculture.html

• UCLA Faculty Research

http://www.research.ucla.edu/faculty/


UCLA Research Centers

http://www.research.ucla.edu/labs/index.htm



Helpful Websites

- Continuing the Journey
 <u>http://www.ucop.edu/journey</u>
- UCLA Career Center
 - http://career.ucla.edu
- UC Berkeley Career Center http://career.berkeley.edu
- UC Davis Career Center
 http://icc.ucdavis.edu/
- General Grad School Information (lists areas of study)
 <u>www.gradschools.com</u>
- Interactive Grad School Information
 http://www.phds.org
- CSU San Marcos (detailed article) http://www.csusm.edu/CATSS/gradschool_info.htm
- Project 1000 (assists w/ application & GRE waivers) http://mati.eas.asu.edu:8421/p1000/
- UCSC Online Personality Assessments
 http://www2.ucsc.edu/careers/student/careerplan.html



UCLA GRADUATE DIVISION



Generous thanks to...

National Science Foundation's Alliances for Graduate Education and the Professoriate (AGEP)



Pictures from http://www.magazine.ucla.edu UCLA Marching Band. Photo by <u>Clint Karlsen</u>. http://www.oct-net.ne.jp/~postpet/dog/Barbell.html http://www.ee.ucla.edu/~roh/photos.html http://www.mvnu.edu/academics/natsocsci/chemistry/Boyer.html http://arjournals.annualreviews.org/doi/abs/10.1146/annurev.biochem.6 6.1.717 http://www.infed.org/images/illustrations/artists_models.jpg http://archives.colum.edu/portfolio/albums/jordanastevian/aah.jpg www.google.com



Thanks

You Are Our Future Scholars, Researchers, Scientists

Created by Dr. Barbara K. Ige, July 2007

UCLA GRADUATE DIVISION

