Studies on a Modified CPW Feed Planar Monopole Antenna

S. Mondal, S. Sarkar, S. De, P. Samaddar, S. Bhunia, P.P. Sarkar

Abstract— This paper presents shorted planar quasi semicircular monopole antenna (SPQSMA) for wideband wireless communication application. The shorting strip reduces the size of the antenna. A modified CPW feed is designed to match with 50Ω input impedance. Simulations have been performed to investigate the different characteristics of the antenna. This antenna has desirable characteristics such as very wide dual band (865 MHz to 1.42 GHz and 2.17 GHz to 20 GHz), low cost, ease of manufacture, compact size, bidirectional radiation pattern. The magnetic field distribution of the antenna is shown and a slot of semicircular shaped is introduced at the centre of radiator to reduce the weight, volume and cost of the antenna. The proposed antenna is suitable specially for GSM band and ultrawideband (UWB) applications.

Index Terms—shorting strip, dual band, CPW, ultrawideband

I. INTRODUCTION

The wideband antennas such as PICA, vivaldi, volcano, log-periodic, spirals and so on have been developed for wireless communication related applications [1-3]. The planar monopole antenna can be formed with different shapes such as circle, square, elliptical, bow tie, trapezoidal, hexagonal and pentagonal [3-8]. Also many non planar metal antennas are reported for wideband application [9-10].

The study of planar circular monopole antenna has been reported [11-14]. In this paper a newly designed shorted planar quasi semicircular monopole antenna (SPQSMA) yields dual band characteristic and compact size. The proposed antenna can cover -10 dB return loss from 865 MHz to 1.42 GHz and 2.17 GHz to 20 GHz. The ground and feed section are in the same plane that makes the antenna completely planar wideband metal antenna.

This antenna provides bidirectional radiation pattern rather than reported omni-directional radiation pattern in azimuth plane [1-6]. The absolute value of gain varies from 1.149 dB to 9.1 dB in the operating frequency band. The signal distortion analysis [13] has been performed by transfer function and group delay.

Manuscript received on January, 2013.

S. Mondal, Department Engineering and Technological Studies, University of Kalyani, Kalyani, Nadia, India.

S.Sarkar, Department Engineering and Technological Studies, University of Kalyani, Kalyani, Nadia, India.

S.De, Department Engineering and Technological Studies, University of Kalyani, Kalyani, Nadia, India.

P.Samaddar, Department Engineering and Technological Studies, University of Kalyani, Kalyani, Nadia, India.

S. Bhunia, Department of Electronics and Communication Engineering, HIT, India.

P.P. Sarkar, Department Engineering and Technological Studies, University of Kalyani, Kalyani, Nadia, India.

The antenna factor which characterizes the reception properties of the antenna in Electromagnetic compatibility (EMC) applications is analyzed. The surface current distribution brings the idea to cut slot at the centre of radiator. As a result the weight, volume and cost of the antenna are greatly reduced. Bidirectional radiation pattern makes the antenna suitable for repeater application and this antenna can be used as wearable antenna.

II. ANTENNA DESIGN

The geometry of the shorted planar quasi semicircular monopole antenna (SPQSMA) is shown in Fig. 1. This antenna is made by a 0.8 mm thick copper plate and the surrounded ground plane consists of the same copper plate. Here a modified CPW feed is designed to match with 50Ω input impedance line. First a planar quasi semicircular monopole antenna (PQSMA) is designed and then a shorting strip with optimized position and width is added to reduce the size of the antenna. All dimensions of the optimized antenna are shown in Fig. 1. The design of proposed planar metal antenna modifies many reported non planar wideband metal antenna [9-10]. The design formula of the proposed antenna has not been developed yet, but the concept of design is taken from the study of reported planar monopole antennas [1-14].

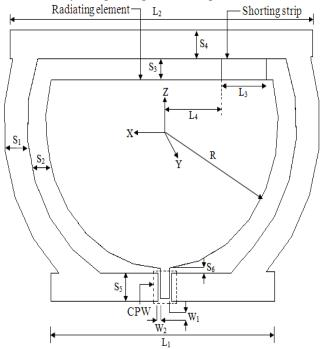


Fig. 1 Geometry of SPQSMA: $L_1 = 96 \text{ mm}$, $L_2 = 130 \text{ mm}$, $L_3 = 25 \text{ mm}$, $L_4 = 20 \text{ mm}$, $W_1 = 4 \text{ mm}$, $W_2 = 1 \text{ mm}$, $S_1 = 10 \text{ mm}$, $S_2 = 8 \text{ mm}$, $S_3 = 8 \text{ mm}$, $S_4 = 10 \text{ mm}$, $S_5 = 10 \text{ mm}$, $S_6 = 1.5 \text{ mm}$, R = 50 mm



III. SIMULATED RESULTS

The return loss characteristic for PQSMA and SPQSMA is shown in Fig. 2(a). The shorting strip shifts the lower operating frequency to lower side which indicates the size reduction of the antenna. The zoom part for marked portion of Fig. 2(a) is shown in Fig. 2(b) for better visualization. The lower operating frequency of PQSMA and SPQSMA are at 1.198 GHz and 865 MHz respectively which implies almost 28% size reduction of the proposed antenna. The operating frequency band of the SPQSMA ranges from 865 MHz to 1.42 GHz and 2.17 GHz to 20 GHz. Actually due to the shorting strip, we get an additional GSM band which is the most important characteristic of the proposed antenna.

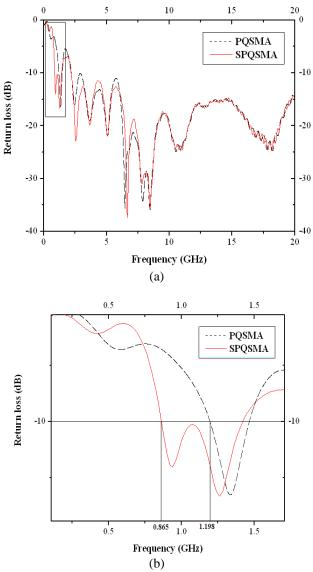


Fig. 2 (a) Simulated return loss vs. frequency of PQSMA and SPQSMA and (b) enlarged marked part of Fig. 2 (a)

Actually such shorting strip at the top of antenna provides inductive loading which increases the effective length of the antenna and it shifts the lower operating frequency to the lower side.

The modified CPW line is designed to feed the antenna as shown in Fig. 3. The air gap (W_2) between centre conductor and ground of the CPW line takes a vital role to achieve wideband. The return loss characteristic of the antenna for different values of W_2 is shown in Fig. 4 and from this curve the optimized value of W_2 is 1 mm.

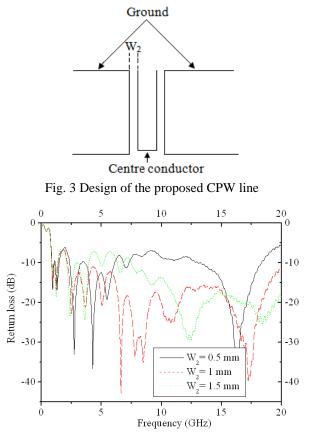


Fig. 4 Return loss characteristic of the antenna for different values of W_2

The proposed antenna provides bidirectional radiation pattern in E and H plane over the operating frequency band. The far field radiation pattern at $\Phi = 0^0$ and $\Phi = 90^0$ for different frequencies at 1 GHz, 7.5 GHz and 15.5 GHz of SPQSMA is shown in Fig. 5. The far field radiation pattern at $\theta = 90^0$ is shown in Fig. 6 which demonstrates this pattern is bidirectional.

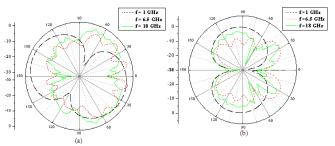


Fig. 5 Farfield radiation pattern at frequencies 1GHz, 6.5 GHz and 18 GHz for (a) $\Phi = 0^{0}$ Pand (b) $\Phi = 90^{0}$

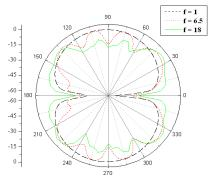
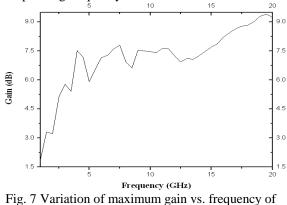


Fig. 6 Far field radiation pattern at frequencies 1 GHz, 6.5 GHz and 18 GHz for $\theta = 90^{0}$



International Journal of Soft Computing and Engineering (IJSCE) ISSN: 2231-2307, Volume-2, Issue-6, January 2013

The variation of absolute gain at $\Phi = 90^{\circ}$ plane is shown in Fig. 7. This gain of SPQSMA ranges from 1.149 dB to 9.1 dB in the operating frequency band.



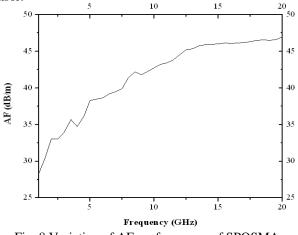
SPQSMA

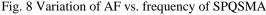
This computed gain can be used to calculate antenna factor (A.F) of the antenna.

$$A.F = 20 \log(\frac{9.73}{\lambda \sqrt{G}}) \, dB/m$$

Where, G = gain of antenna, $\lambda = wavelength$

The antenna factor(AF) almost monotonically increases with frequency in the operating frequency band as shown in Fig. 8 and it indicates this antenna can be used as an EMI Sensor.





Group delay (GD) describes the phase response of the transmitted signal. Constant and variation of GD means linear and non linear variation of phase of the transmitted signal respectively. So variation of GD for SPQSMA gives the signal distortion characteristic as shown in Fig. 9.

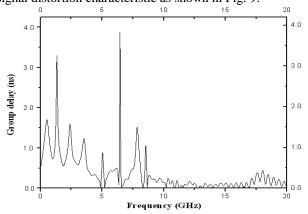


Fig. 9 Variation of group delay vs. frequency of SPQSMA The variation of phase response of the transfer function is

shown in Fig. 10. At the lower side frequency the phase response varies nonlinearly which is good agreement with the plot of GD.

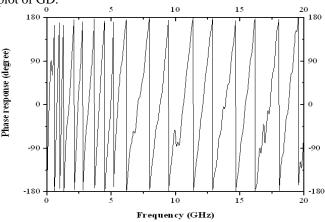


Fig. 10 Variation of phase response vs. frequency of SPQSMA

The H field distribution of the antenna is shown in Fig. 11. From this curve it is clear surface current dominates at the feed section and outer conductor. So the design of feed section is very important to achieve wideband. The concentration of surface currents are less at the centre of radiator and this idea further reduce the weight, volume and cost of the antenna by cutting a slot at the centre of radiator without degrading its characteristics. The geometry of the antenna with semicircular shaped hole at centre is shown in Fig. 12. The return loss characteristic of the antenna for R = 35mm is shown in Fig. 13. This plot shows the introduction of hole at the centre of radiator does not degrade significantly.

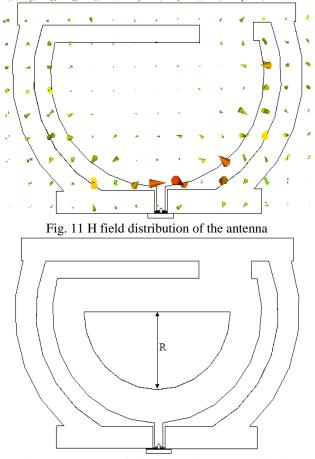


Fig. 12 Geometry of the proposed antenna with slot



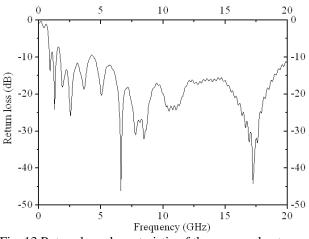


Fig. 13 Return loss characteristic of the proposed antenna with slot

IV. MEASURED RESULT

The photograph of the fabricated antenna is shown in Fig. 14. The simulated and measured return loss characteristic of

the antenna upto frequency 8.5 GHz is shown in Fig. 15 due to the frequency limitation of the Agilent E5071B Vector Network Analyzer (VNA). The simulated and measured return loss agrees well.



Fig. 14 Photograph of the fabricated SPQSMA

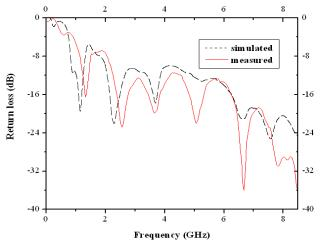


Fig. 15 Simulated and measured return loss characteristic of SPQSMA

V. CONCLUSION

The proposed SPQSMA provides dual band characteristic with smaller size. The bidirectional radiation pattern and other acceptable characteristics demonstrate that this antenna can be used in various wireless communication applications. A CPW feed is designed to match with 50Ω input impedance line. Also a shorting strip is used to reduce the size of the antenna. Also the semicircular shaped slot reduces the weight, volume and cost of the antenna. The proposed antenna is a completely planar metal antenna that modifies many reported non planar metal antenna.

REFERENCES

- Seong-Youp Suh, Stutzman, W.L., Davis, W.A., "A new ultrawideband printed monopole antenna: the planar inverted cone antenna (PICA)," Antennas and Propagation, IEEE Transactions on, Volume: 52, Issue: 5 Digital Object Identifier: 10.1109/TAP.2004.827529, Publication Year: 2004, pp. 1361 – 1364.
- [2] Li Tianming, Rao Yuping, Niu Zhongxia, "Analysis and Design of UWB Vivaldi Antenna," Microwave, Antenna, Propagation and EMC Technologies for Wireless Communications, 2007 International Symposium on, Digital Object Identifier: 10.1109/MAPE.2007.4393685, Publication Year: 2007, pp. 579 – 581.
- Junho Yeo; Yoonjae Lee; Mittra, R.; "Design of a wideband planar volcano-smoke slot antenna (PVSA) for wireless communications," Antennas and Propagation Society International Symposium, 2003. IEEE Volume: 2, Digital Object Identifier: 10.1109/-APS.2003.1219321, Publication Year: 2003, pp. 655 658.
- [4] Agarwall, N. P., Kumar G., and Ray K. P., "Wide-Band Planar Monopole Antennas," IEEE Trans. Antennas Propagation, Vol. 46, No. 2, 1998, pp. 294 – 295.
- [5] Sharma, M.M., Shrivastava, V., "Printed fractal elliptical monopole antenna for UWB application", Recent Advances in Microwave Theory and Applications, 2008. MICROWAVE 2008. International Conference on Digital Object Identifier: 10.1109/AMTA.2008. 4763208, Publication Year: 2008, pp. 374 – 376.
- [6] Chen, Z.N., Ammann, M.J., Chia, M.Y.W., See, T.S.P.; "Annular planar monopole antennas," Microwaves, Antennas and Propagation, IEE Proceedings, Volume: 149, Issue: 4, Digital Object Identifier: 10.1049/ip-map:20020701, Publication Year: 2002, pp. 200 – 203.
- [7] Evans, J.A., Amunann, M.J., "Planar trapezoidal and pentagonal monopoles with impedance bandwidths in excess of 10:1," Antennas and Propagation Society International Symposium, 1999. IEEE, Digital Object Identifier: 10.1109/APS.1999.788241, Issue Date: Aug 1999, vol.3, pp. 1558 – 1561.
- [8] Zhi Ning Chen, "Impedance characteristics of planar bow-tie-like monopole antennas," Electronics Letters, Volume: 36, Issue: 13, Digital Object Identifier: 10.1049/el: 20000816, Publication Year: 2000, pp. 1100 – 1101.
- [9] Tipsawate, T., Phongcharoenpanich, C., Kosulvit, S., "A wideband bidirectional antenna using truncated circular sector fed by rectangular monopole," Electrical Engineering/ Electronics, Computer, Telecommunications and Information Technology, 2009. ECTI-CON 2009. 6th International Conference on, Volume: 02 Digital Object Identifier: 10.1109/ECTIC- ON.2009.5137163, Publication Year: 2009, pp. 782 – 785.
- [10] Lamultree, S., Phongcharoenpanich, C., Torrungrueng, D., "Design of UWB Bidirectional Rectangular Ring Antenna Fed by Stepped Monopole," Microwave Conference, 2007. APMC 2007. Asia-Pacific, Digital Object Identifier: 10.1109/APMC.2007.4555121, Publication Year: 2007, pp. 1 – 4.
- [11] G. P. Gao, M. Li, S.F., Niu, X. J. Li; B. N. Li, "Study of a novel wideband circular slot antenna having frequency band-notched function," Progress In Electromagnetics Research, volume: 96, 2009, pp. 141-154.
- [12] Jianxin Liang, Chiau, C.C., Xiaodong Chen, Parini, C.G., "Study of a printed circular disc monopole antenna for UWB systems," Antennas and Propagation, IEEE Transactions on, Volume: 53, Issue: 11, Digital Object Identifier: 10.1109/TAP.2005.858598 Publication Year: 2005, pp. 3500-3504.
- [13] Qi Wu, Jin, R., Geng, J., "Ultra-wideband quasi-circular monopole antennas with rectangular and trapezoidal grounds," Microwaves, Antennas & Propagation, IET, Volume: 3, Issue: 1, Digital Object Identifier: 10.1049/iet-map: 20070215, Publication Year: 2009, pp. 55 - 61.
- [14] Mondal S., P.P. Sarkar, "Wideband bidirectional planar shorted circular monopole antenna," 2nd International conference on computer, control, communication and information Technology (C3IT), Procedia Technology, Vol-4, 2012, pp. 421-426.





S. Mondal obtained his M.E. from Jadavpur University in the year 2011. He earned his B.Tech in Electronics & Telecommunication Engineering from Kalyani Govt. Engineering College, in the year 2009. He is presently working towards his PhD at the Dept. of Engineering & Technological Studies, University of Kalyani. His area of interest includes Wideband Planar Antenna, Microstrip Antenna, Wilkinson power divider.



S. Sarkar obtained his M.Tech from Kalyani Govt. Engineering College in the year 2010. He earned his B.E in Electronics & Telecommunication Engineering from Bengal Engineering and Science University, Shibpur in the year 2008. Also, he obtained his Diploma in Electronics & Telecommunication Engineering from M.B.C Institute of Engineering & Technology in the year

2005. He is presently working towards his PhD at the Dept. of Engineering & Technological Studies, University of Kalyani as CSIR SRF. He an Associate of the Institution of Engineers (India). His area of interest includes Microstrip Antenna and Frequency Selective Surfaces.



Srija De obtained her M.Tech from Jadavpur University in the year 2011. She earned her M.Sc in Electronics Science from Pt.R.S.S.University, Raipur in the year 2009. Also, she obtained her B.Sc in Physics Hons. from Calcutta University in the year 2007. She is presently working towards her PhD at the Dept. of Engineering &

Technological Studies, University of Kalyani. Her area of interest includes Microstrip Antenna, Frequency Selective Surfaces and Artificial Neural Network.



P. Samaddar obtained her M.tech in Communication from the Department of Engineering and Technological Studies in University of Kalyani in the year 2010. She completed her B.Tech in Electronics and Instrumentation from the same dept. in University of Kalyani. She is presently working towards her PhD at the same dept in University of Kalyani as URS. She an Associate of The Institution of

Engineers (India). Her area of interest includes Frequency Selective Surfaces and Artificial Neural Network.



Dr. Sunandan Bhunia obtained his B.Tech, M.Tech from institute of Radiophysics and Electronics, Calcutta University in 2002 and 2004 respectively. He obtained PhD degree in engineering from Jadavpur University in 2009. He was awarded gold medal from Vidyasagar University for 1st class 1st in Physics (H) in 1999. He is currently working as Associate professor and Head, Department of Electronics and Communication Engineering, Haldia

Institute of Technology, Haldia, under WBUT. He has published about 23 research article in reputed international & national journal and conferences. His area of research interest includes, Microstrip Antenna, Microstrip Filter, and Frequency Selective Surfaces. He is the member of ChieTechnical Advisory Board of International Journal of Soft Computing and Engineering (IJSCE) & International Journal of Engineering and Advanced Technology (IJEAT). Advisory Board Member of International Journal of Computer Technology and Electronics Engineering (IJCTEE). Editorial Board Members of International Journal of Wired and Wireless Technology (RG), Members of Scientific Committees and Editorial Review Boards of World Academy of Science, Engineering and Technology, Chief Technical Advisory Board member of International Journal Recent Technology and Engineering (IJRTE)



Dr. Partha Pratim Sarkar obtained his Ph.D in Engineering from Jadavpur University in the year 2002. He has obtained his M.E. from Jadavpur University in the year 1994. He earned his B.E. degree in Electronics and Engineering Bengal Telecommunication from Engineering College (Presently known as Bengal Engineering and Science University, Shibpur) in the year

1991. He is presently working as Senior Scientific Officer (Professor Rank) at the Dept. of Engineering and Technological Studies, University of Kalyani. His area of research includes Microstrip Antenna, microstrip Filter, Frequency Selective Surfaces and Artificial Neural Network. He has contributed to numerous (more than 110 publications) research articles in various journals and conferences of repute. He is a life fellow of IETE, and fellow of IE (India).

