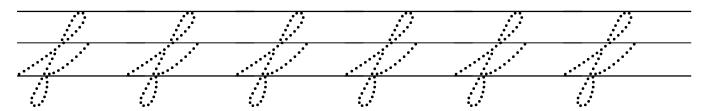
Cursive Handwriting Pro	actice a-e lower case Name	
······································		8
ONCE UPON TIME		

Cursiva	Handwriting	Practice	f_i	lower	C002
COLNIA	nunuwiiing	FIUCIICE	1-j	IOWEI	case

Name _____






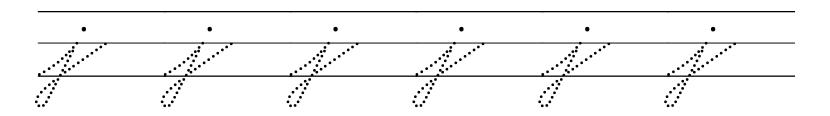












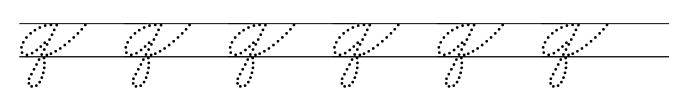


Cursive Handwriting Prac	ctice k-o lower case		Name	
ALVIE CONTRACTOR OF THE PARTY O		, e e e e e e e e e e e e e e e e e e e		
				2005





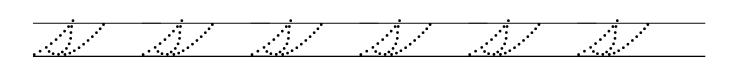





•	•	•	.•	.•	•











Cursive Handwriting P	ractice u-y lower case	Name	
		,,,,,,,,,,,,,,,,,,,,,,,,,,,,,,,,,,,,,,	
			••••••• ••••••

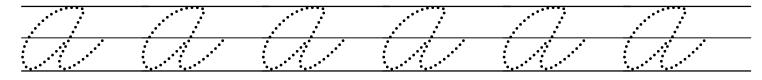


Cursive Hanc	dwriting Practice	letter z lower case	e and review a-z	lower case		Nam	e	
<u></u>					······································		_	
Reviev	٧.							

Write your name.

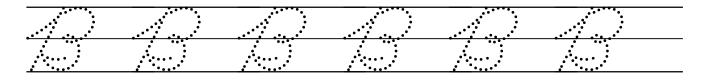
Cursive	Handwriting	Practice	A-Fun	ner case
COISIAE	Hanawiiiig	Tuche	Y-L Ob	ibei case

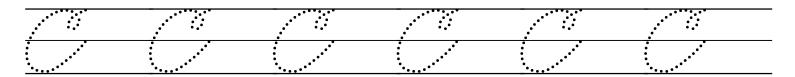
Name_








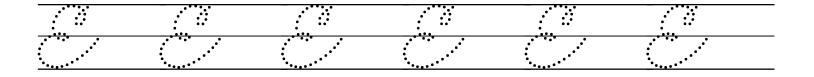












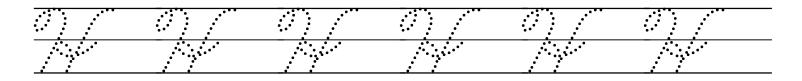






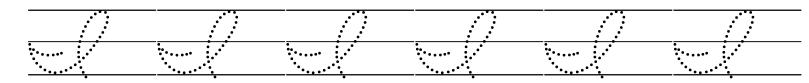


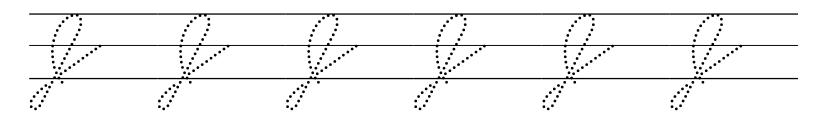




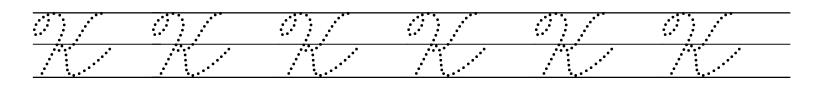















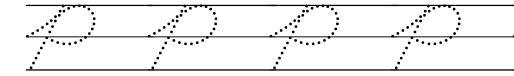








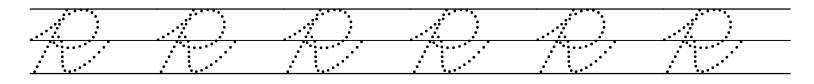






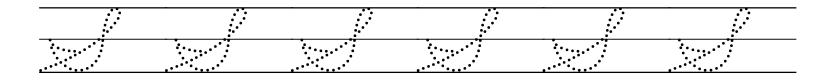












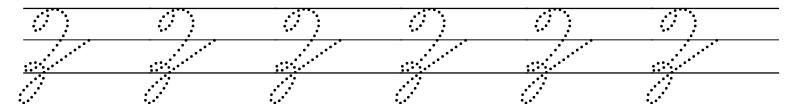




Cursive Handwriting	Practice letter U-Y	upper case		Name	

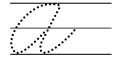
O : 11 1 11	D 11 1 11	7		
Cursive Handwriting	Practice letter	Z upper ca:	se ana upper	case review A-

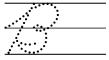
Name_

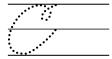


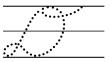


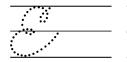
Review.

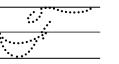
















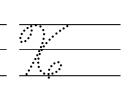


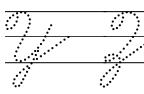












Write your name.

Tips to help promote fine motor skills.

- Encourage children to participate in sports and games that could improve visual, motor, and coordination skills, such as playing ball, jacks, marbles, and outdoor sports.
- Require children and teens to use silverware when eating to develop hand grip.
- Provide an activity that exercises the hands, such as cutting pie dough or pizza and using cookie cutters.
- Encourage writing handwritten letters to grandparents and friends.
- · Provide lacing activities such as large beads or macaroni.

A note about the handwriting fonts used in this activity.

www.tlsbooks.com has purchased a license from http://www.educationalfontware.com that allows us to use their fonts for worksheets we produce.

The OZ Cursive style font used in this document is a trademark of Educational Fontware, Inc (EFI).

The OZ Cursive font is similar to Zaner-Bloser Traditional©-style font. OZ Cursive font (by EFI) is not endorsed by Zaner-Bloser.

All worksheets are intended to supplement educational materials your child is currently using.