

High Penetration of Renewable Energy: Possible Scenarios, Implications, and Best Practices from International Experience

EPRI 18th Annual Energy and Climate Change Research Seminar

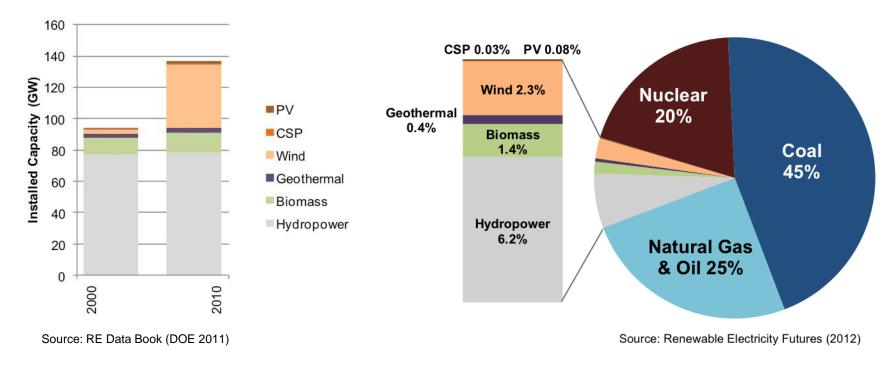
May 2013 Douglas J. Arent, Ph.D., MBA Executive Director, JISEA/NREL

NREL is a national laboratory of the U.S. Department of Energy, Office of Energy Efficiency and Renewable Energy, operated by the Alliance for Sustainable Energy, LLC.

Renewable Electricity Futures Motivation

RE Capacity Growth 2000-2010

2010 Electricity Generation Mix

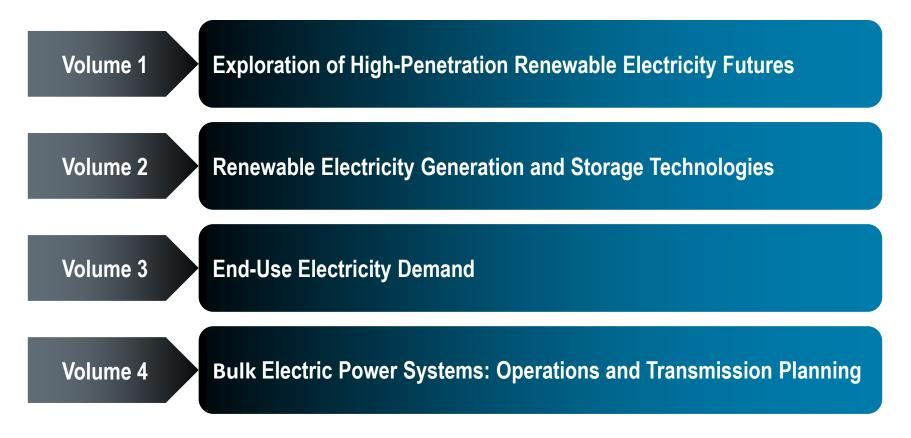


• To what extent can renewable energy technologies commercially available today meet the U.S. electricity demand over the next several decades?

Renewable Electricity Futures Introduction

- RE Futures is an analysis of the U.S. electric sector focused on 2050 that explores:
 - 1. Whether the U.S. power system <u>can supply electricity to</u> <u>meet customer demand</u> with high levels of renewable electricity, including variable wind and solar generation.
 - 2. Grid integration using models with <u>unprecedented</u> <u>geographic and time resolution</u> for the contiguous U.S.
 - 3. <u>Synergies, constraints, and operational issues</u> associated with a transformation of the U.S. electric sector.

Renewable Electricity Futures Report

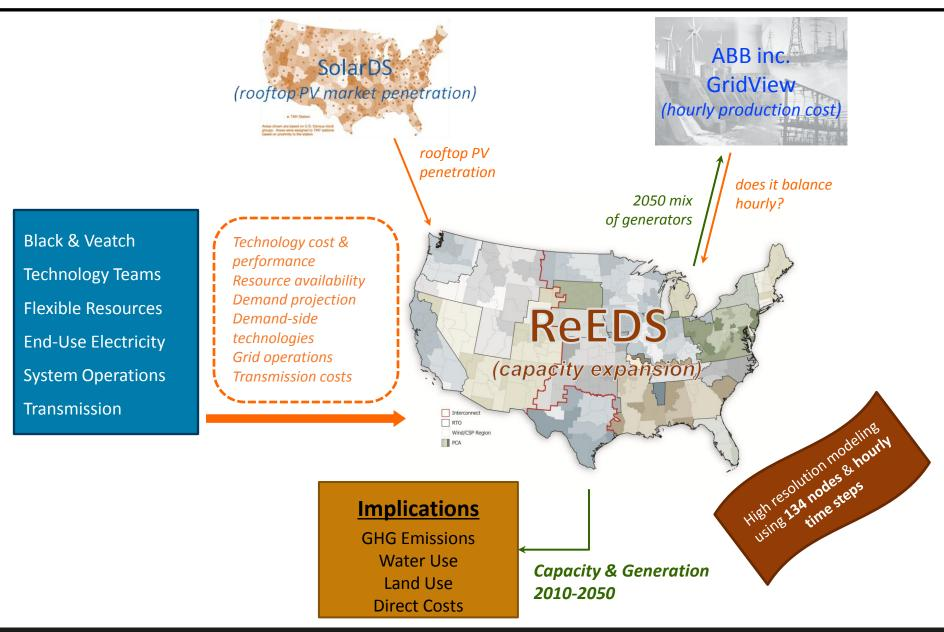


REF is a U.S. DOE-sponsored collaboration with more than 110 contributors from 35 organizations including national laboratories, industry, universities, and non-governmental organizations.

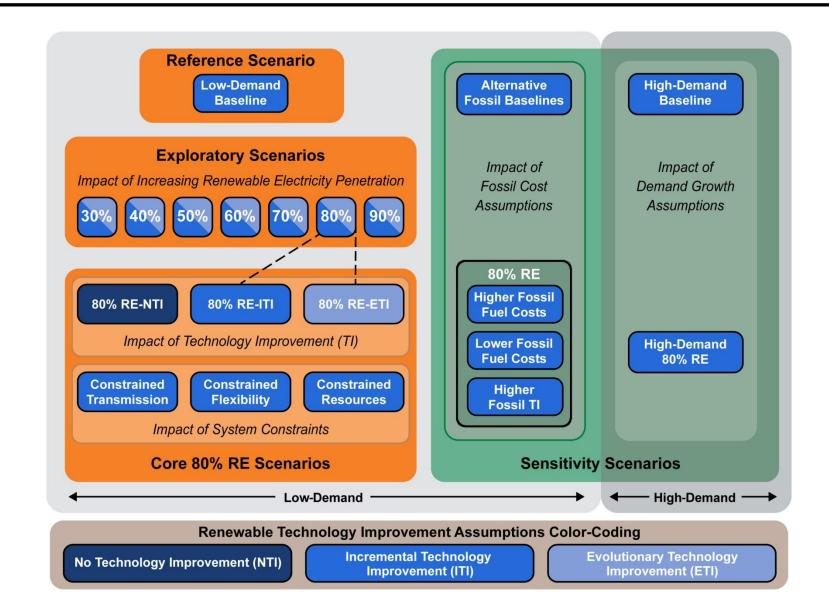
Renewable Electricity Futures Scope

RE Futures does	RE Futures does not
Identify commercially available RE generation technology combinations that meet up to 80% or more of projected 2050 electricity demand in every hour of the year.	Consider policies, new operating procedures, evolved business models, or market rules that could facilitate high levels of RE generation.
Identify electric sector characteristics associated with high levels of RE generation.	Fully evaluate power system reliability.
Explore a variety of high renewable electricity generation scenarios.	Forecast or predict the evolution of the electric sector.
Estimate the associated U.S. electric sector carbon emissions reductions.	Assess optimal pathways to achieve a low- carbon electricity system.
Explore a select number of economic, environmental and social impacts.	Conduct a comprehensive cost-benefit analysis.
Illustrate an RE-specific pathway to a clean electricity future to inform the development of integrated portfolio scenarios that consider all technology pathways and their implications.	Provide a definitive assessment of high RE generation, but does identify areas for deeper investigation.

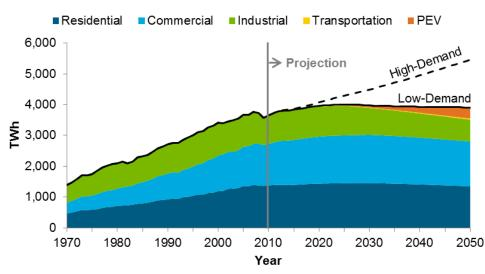
Modeling Framework



Scenario Framework

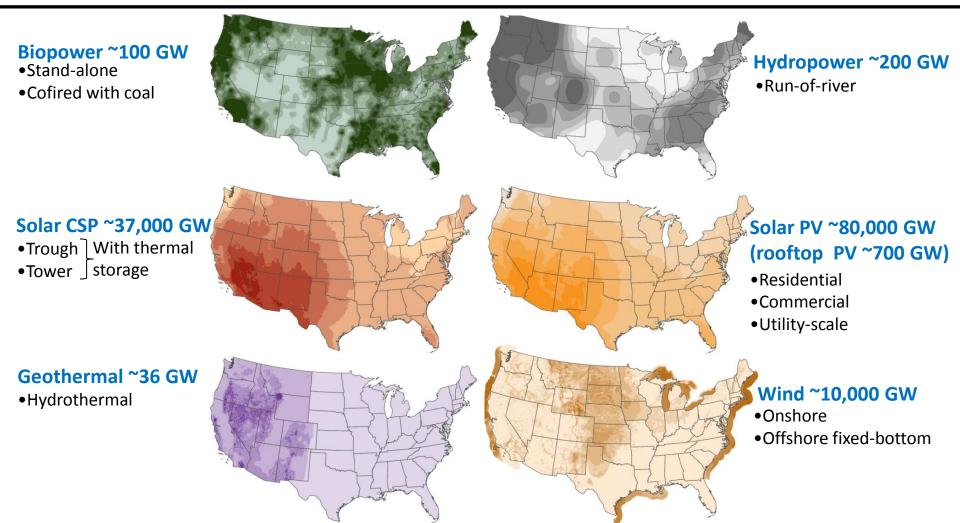


General Assumptions



- **Energy Efficiency**: Most of the scenarios assumed significant adoption of energy efficiency (including electricity) measures in the residential, commercial, and industrial sectors.
- **Transportation**: Most of the scenarios assumed a shift of some transportation energy away from petroleum and toward electricity in the form of plug-in hybrid or electric vehicles, partially offsetting the electricity efficiency advances that were considered.
- **Grid Flexibility**: Most scenarios assumed improvements in electric system operations to enhance flexibility in both electricity generation and end-use demand, helping to enable more efficient integration of variable-output renewable electricity generation.
- **Transmission**: Most scenarios expanded the transmission infrastructure and access to existing transmission capacity to support renewable energy deployment. Distribution-level upgrades were not considered.
- **Siting and Permitting**: Most scenarios assumed project siting and permitting regimes that allow renewable electricity development and transmission expansion with standard land-use exclusions.

Renewable Resources and Technologies



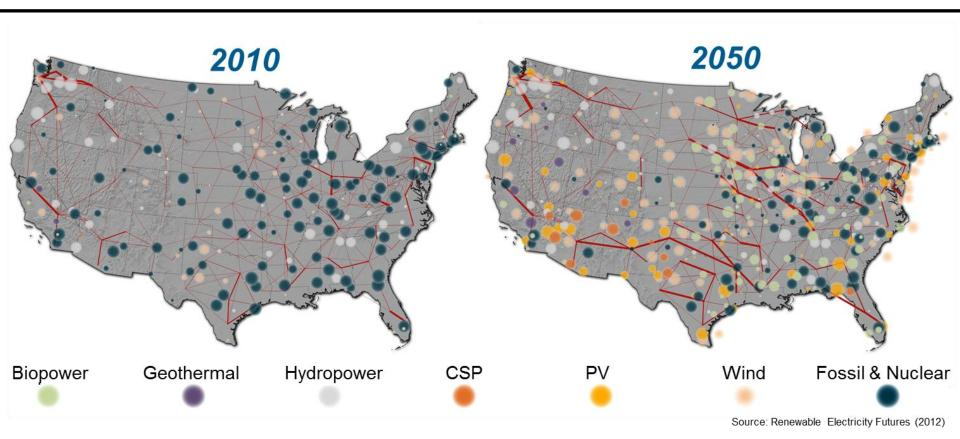
- Only currently commercial technologies were modeled (no EGS, ocean, floating wind) with incremental and evolutionary improvements.
- RE characteristics including location, technical resource potential, and grid output characteristics were considered.



Key Results

Renewable Electricity Futures Study (2012). Hand, M.M.; Baldwin, S.; DeMeo, E.; Reilly, J.M.; Mai, T.; Arent, D.; Porro, G.; Meshek, M.; Sandor, D., editors. Lead authors include Mai, T.; Sandor, D.; Wiser, R.; Heath, G.; Augustine, C.; Bain, R.; Chapman, J.; Denholm, P.; Drury, E.; Hall, D.; Lantz, E.; Margolis, R.; Thresher, R.; Hostick, D.; Belzer, D.; Hadley, S.; Markel, T.; Marnay, C.; Milligan, M.; Ela, E.; Hein, J.; Schneider, T.

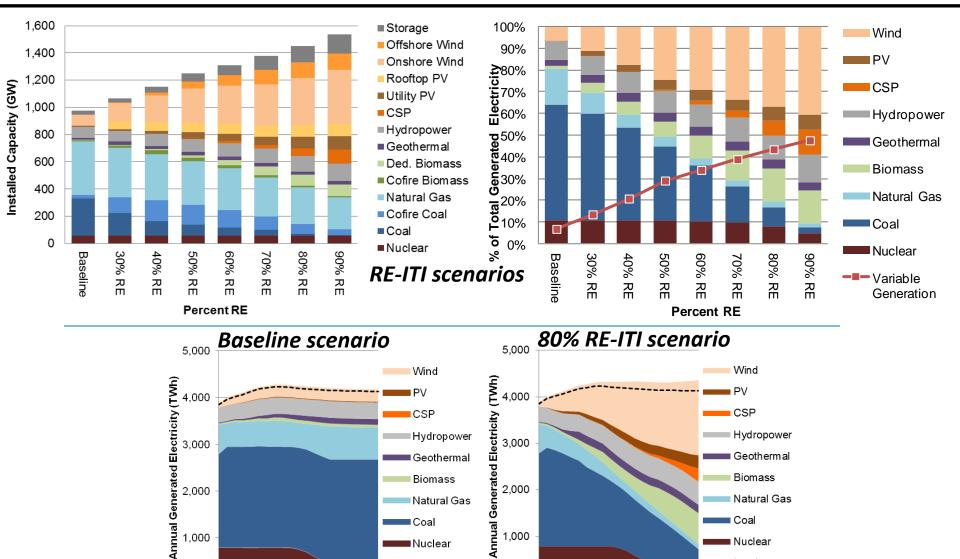
A Transformation of the U.S. Electricity System



RE generation from technologies that are commercially available today, in combination with a more flexible electric system, is more than adequate to supply 80% of total U.S. electricity generation in 2050—while meeting electricity demand on an hourly basis in every region of the country.

NATIONAL RENEWABLE ENERGY LABORATORY

Renewable generation resources could adequately supply 80% of total U.S. electricity generation in 2050 while balancing hourly supply and demand



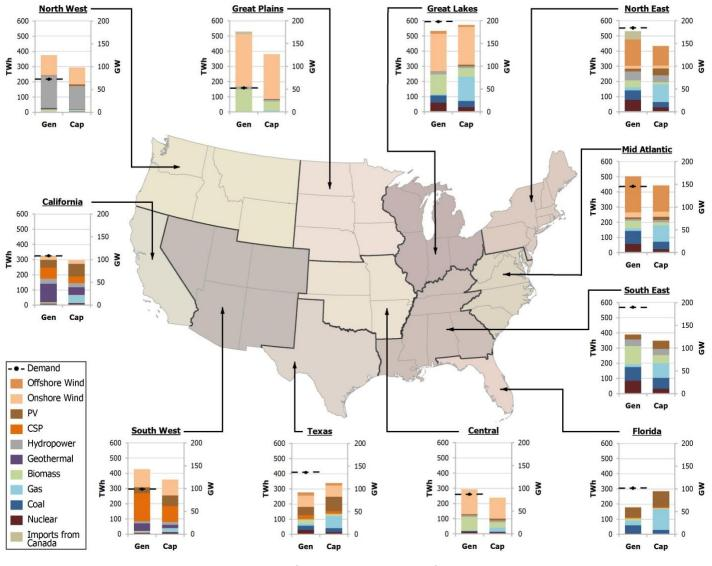
Year

----Load

Year

Load

All regions of the country could contribute substantial renewable electricity supply in 2050



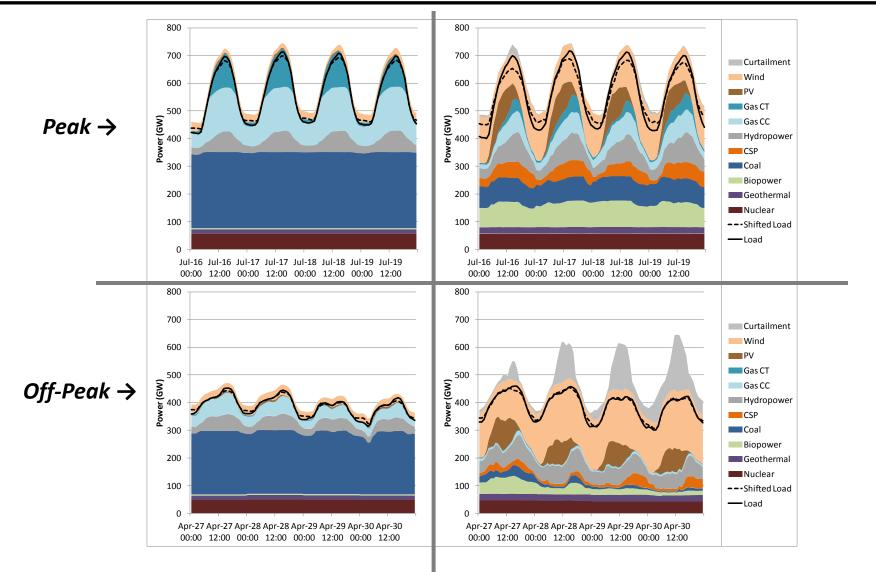
80% RE-ITI scenario

A more flexible electric power system is needed to enable electricity supplydemand balance with high levels of RE generation

System flexibility can be increased using a broad portfolio of supply- and demand-side options, including:

- Flexible generators (particularly natural gas)
- Dispatchable renewables (e.g., biopower, geothermal, CSP with storage and hydropower)
- Demand response (e.g., interruptible load)
- Controlled charging of electric vehicles
- Storage
- Curtailment
- Transmission
- Geospatial diversity of the variable resources to smooth output
- Coordinating bulk power system operations across wider areas

Electricity supply and demand can be balanced in every hour of the year in each region with 80% electricity from renewable resources*

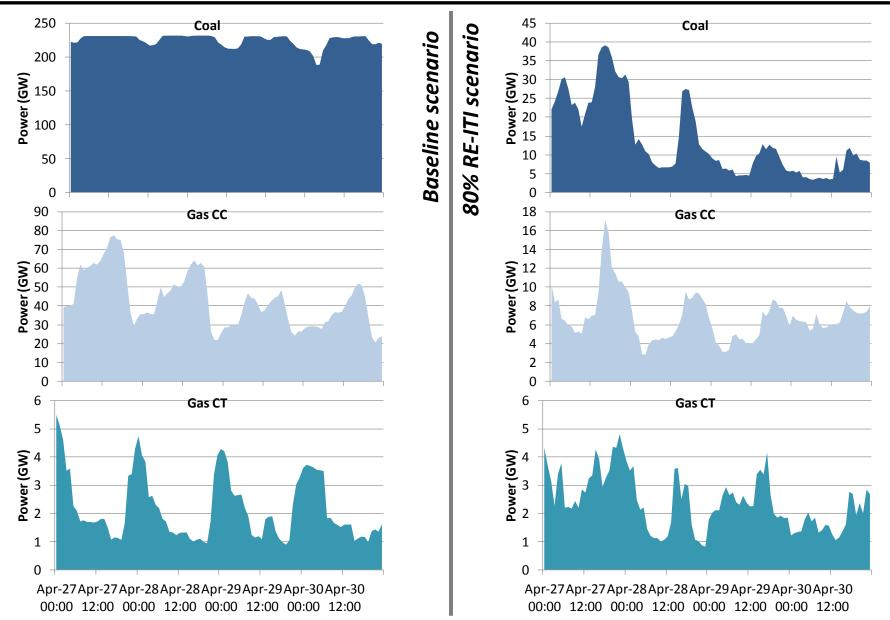


Baseline scenario

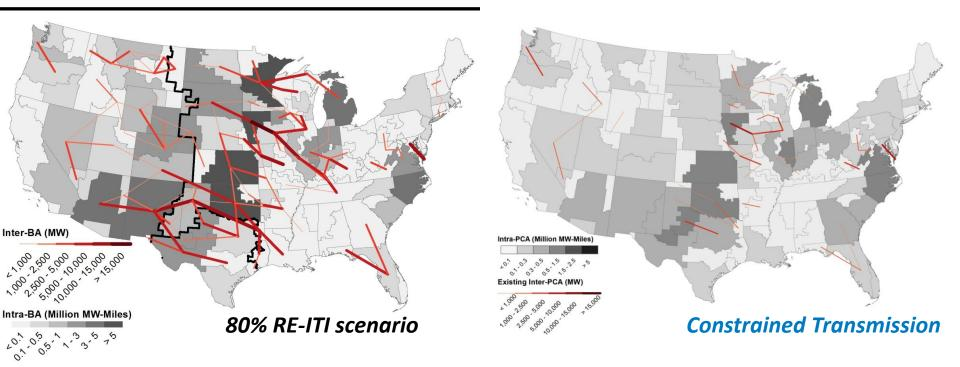
BO%s**REHETEksternasin**ission scenario

*Full reliability analysis not conducted in RE Futures

System flexibility provided through increased ramping and startup-shutdown of conventional generators, particularly in low-demand periods

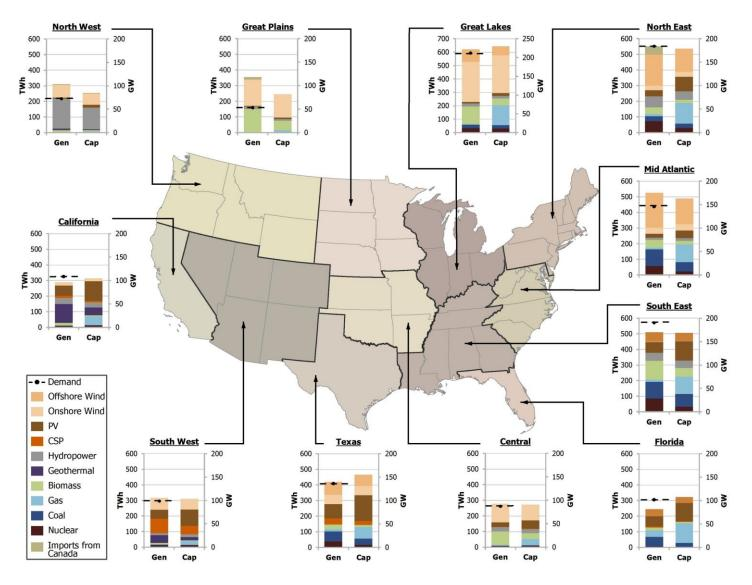


80% RE is achievable with new Transmission or if new Tx is constrained.



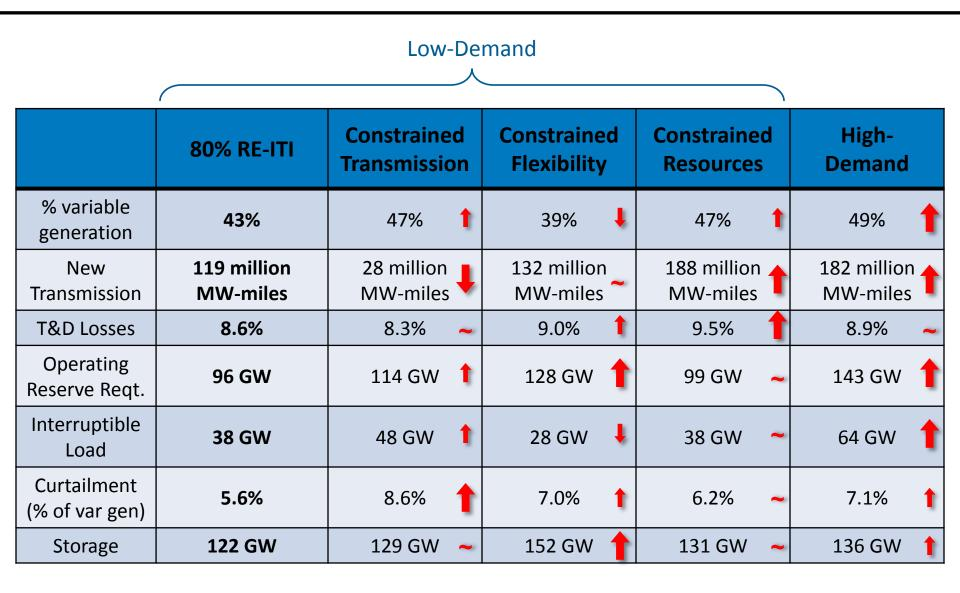
- In most 80%-by-2050 RE scenarios, 110-190 million MW-miles of new transmission lines are added.
- AC-DC-AC interties are expanded to allow greater power transfer between asynchronous interconnects.
- However, 80% RE is achievable even when transmission is severely constrained (30 million MW-miles)— which leads to a greater reliance on local resources (e.g. PV, offshore wind).
- Annual transmission and interconnection investments in the 80%-by-2050 RE scenarios range from \$5.7B-8.4B/year, which is within the range of recent total investor-owned utility transmission expenditures.
- High RE scenarios lead to greater transmission congestion, line usage, and transmission and distribution losses.

All regions of the country could contribute substantial renewable electricity supply in 2050 – especially when transmission is constrained



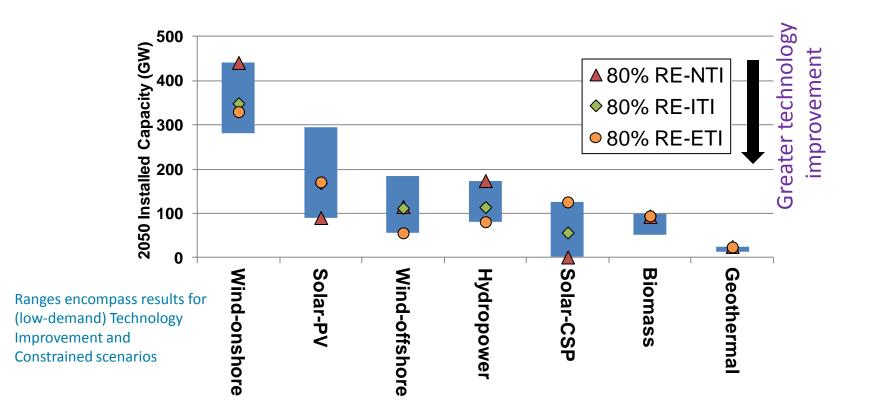
Constrained Transmission scenario

80% RE Scenario Results Comparison (under RE-ITI technology assumption)



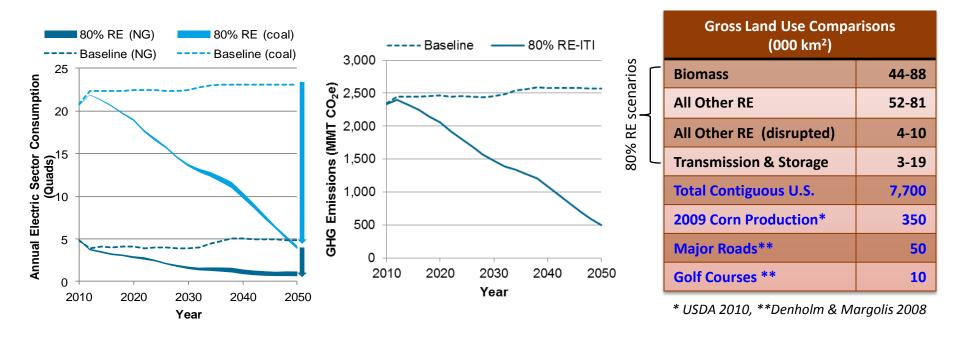
Red arrows indicate magnitude and direction of change relative to the 80% RE-ITI scenario

The abundance and diversity of RE resources can support multiple combinations of RE technologies to provide 80% generation by 2050



 Future (relative) *RE technology cost and performance* drives deployment toward different mix of technologies depending on commercial and technological maturity

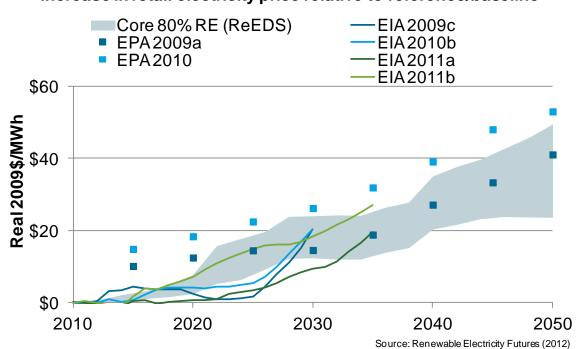
High renewable electricity futures can result in deep reductions in electric sector greenhouse gas emissions and water use



80% RE scenarios lead to:

- ~80% reduction in 2050 generation from both coal-fired and natural gas-fired sources
- ~80% reduction in 2050 GHG emissions (combustion-only and life cycle)
- ~50% reduction in electric sector water use
- Gross land use totaling <3% of contiguous U.S. area; other related impacts include visual, landscape, noise, habitat, and ecosystem concerns.

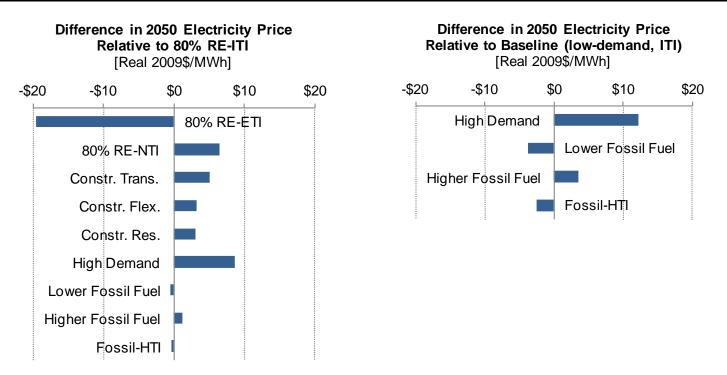
Incremental cost associated with high RE generation is comparable to published cost estimates of other clean energy scenarios



Increase in retail electricity price relative to reference/baseline

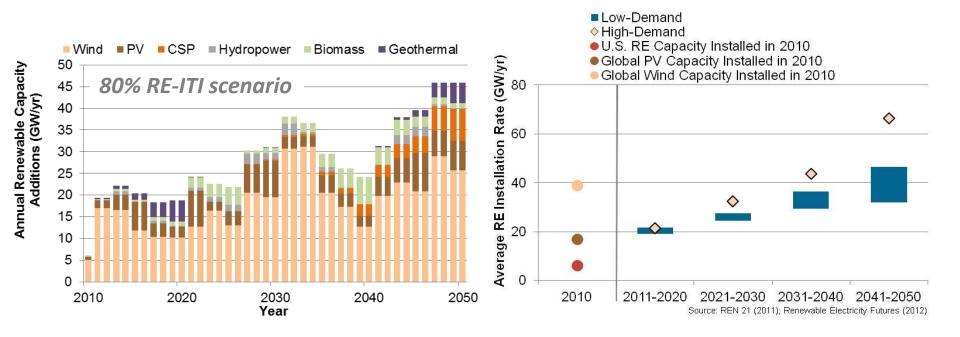
- Comparable to incremental cost for clean energy and low carbon scenarios evaluated by EIA and EPA
- Reflects replacement of existing generation plants with new generators and additional balancing requirements (combustion turbines, storage, and transmission) compared to baseline scenario (continued evolution of today's conventional generation system)
- Assumptions reflect incremental or evolutionary improvements to currently commercial RE technologies; they do <u>not</u> reflect U.S. DOE activities to further lower these costs.

Improvement in cost and performance of RE technologies is the most impactful lever for reducing the incremental cost



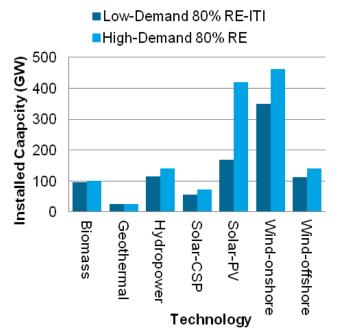
- Cost is less sensitive to the assumed electric system constraints (transmission, flexibility, RE resource access).
- Electricity prices in high RE scenarios are largely insensitive to projections for fossil fuel prices and fossil technology improvements.
- Lower RE generation levels result in lower incremental prices (e.g., 30% RE-ETI scenario shows no incremental cost relative to the baseline scenario).
- Cost figures do not reflect savings or investments associated with energy efficiency assumptions in the low-demand *Baseline* and *80% RE* scenarios.

No insurmountable long-term constraints to RE technology manufacturing capacity, materials supply, or labor availability were identified

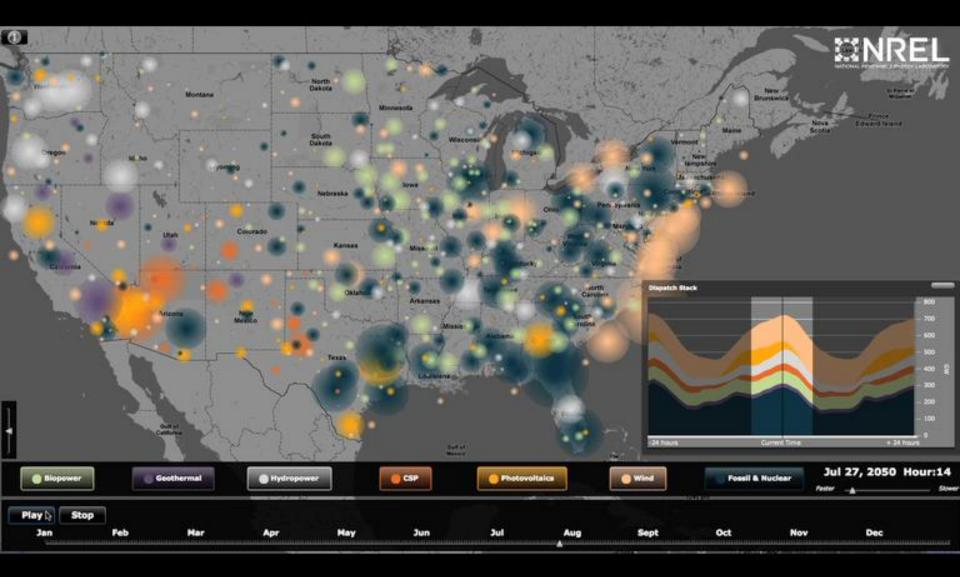


- 80% RE generation in 2050 requires additions of ~20 GW/year in 2011-2020 , ~30/GW/year in 2021-2040, and ~40 GW/year in 2041-2050 (higher under High-Demand scenario).
- These installation rates are higher than U.S. capacity additions in 2010 (7 GW) and 2009 (11 GW) and would place challenges on RE industries.
- Recent U.S. and worldwide growth demonstrate the scalability of RE industries.
- More informed siting practices and regulations can reduce industry scale-up challenges.

Renewables can meet 80% of High Demand Scenario



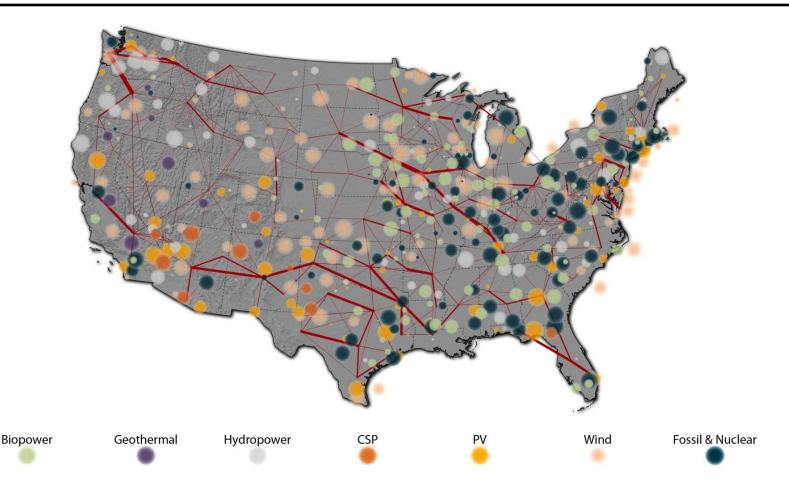
- Higher demand growth generally implies an increased need for new generation and transmission capacity in both the baseline and 80% RE scenarios.
- More renewable generation capacity, particularly wind and PV, is needed; it will result in greater industry scale-up and resource access challenges.
- Additional flexible supply- and demand-side capacity (e.g., storage, natural gas combustion turbine power plants, and interruptible load) is also needed.
- While higher demand growth shows greater increases in electricity prices, the direct incremental cost associated with high renewable generation levels <u>decreases</u> (the prices in baseline also increase).
- Cost-effectiveness of energy efficiency vs. supply-side options was not evaluated.



Future Work Needed

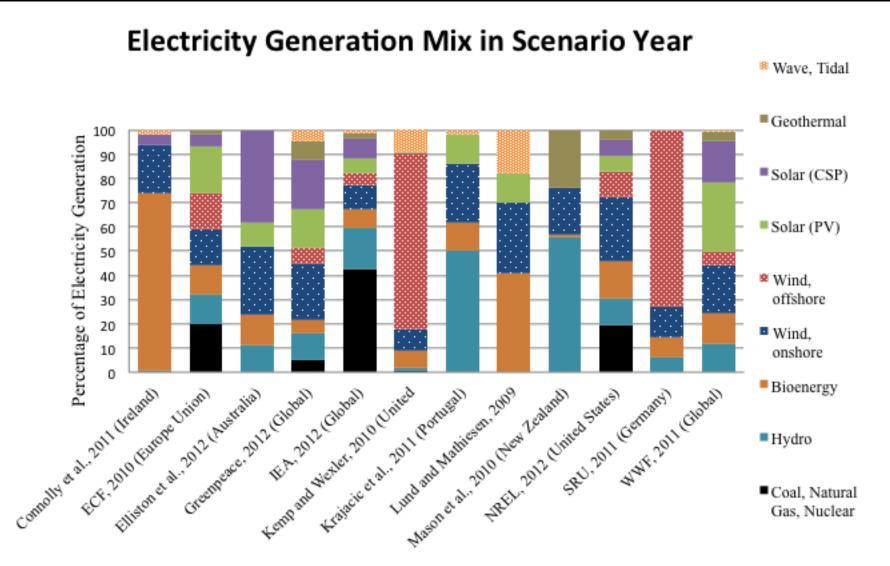
- A comprehensive cost-benefit analysis
- Comprehensive power system reliability analysis
- Market Design, Institutional, and other structural areas...
- Deeper analysis of advanced technologies, including supply and demand-side flexibility

www.nrel.gov/RE_Futures



A future U.S. electricity system that is largely powered by renewable sources is possible, and further work is warranted to investigate this clean generation pathway.

International Scenarios & Best Practices



NZ, Ireland: 2007; Portugal 2020: UK 2030, rest 2050



Integrating Variable Renewable Energy in Electric Power Markets:

Best Practices from International Experience, Summary for Policymakers

Jaquelin Cochran, Lori Bird, Jonny Heeter, and Douglas J. Arent



CINREL JISEA



21st Century Power Partnership

- Accelerate the transition to clean, efficient, reliable and cost-effective power systems.
 - The 21CPP is a multilateral effort of the Clean Energy Ministerial (CEM) and serves as a platform for international efforts to advance integrated policy, regulatory, financial, and technical solutions for the deployment of renewable energy in combination with large-scale energy efficiency and smart grid solutions.
 - \circ Core Elements
 - 1. Global Expertise
 - 2. Public-private collaboration
 - 3. Peer-to-peer learning
 - 4. Integrated systems approaches

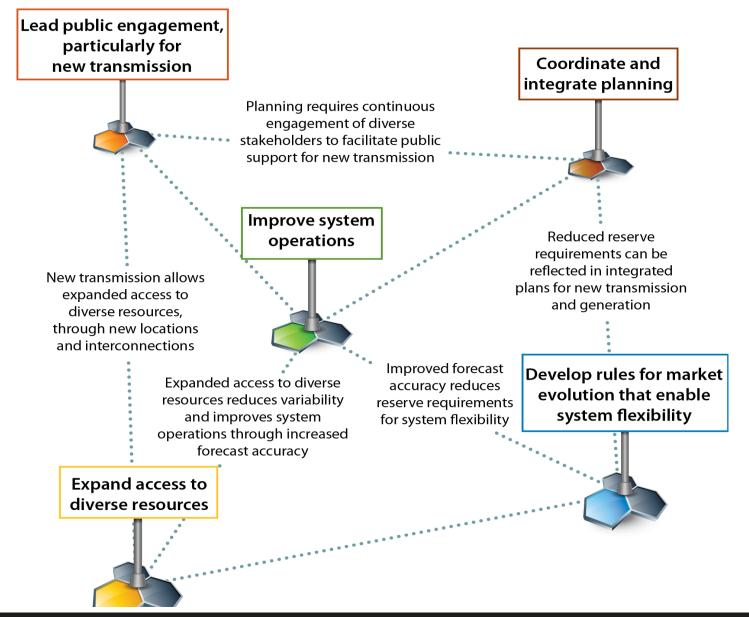
Actions to Accommodate High RE

- A. Lead public engagement, particularly for new transmission
- B. Coordinate and integrate planning
- C. Develop rules for market evolution that enable system flexibility
- D. Expand access to diverse resources and geographic footprint of operations
- E. Improve system operations

Actions Reflect Market Status

	Public Outreach	Planning	Market Rules	Expanded Access	System Operations
<mark>At LOW</mark> RE Penetrations	Involve public stakeholders in planning	Evaluate system flexibility, penetration scenarios, transmission needs, and future flexibility needs	Evaluate market design and implications for higher penetrations of RE	Assess renewable energy resources and options for encouraging geographic diversity	Build capacity of grid operator staff; review regulatory changes needed to require advanced forecasting
At MEDIUM RE Penetrations	Communicate to public why new transmission is essential	Regulatory and legislative changes needed to accommodate revised scenario planning, such as laws to support renewable energy zones (REZs)	Ensure that market design and pricing environment aligns with technical needs, such as accessing flexibility, minimizing uncertainty, and managing risk	Make necessary regulatory, market, or institutional changes	Implement grid codes to accommodate high penetrations of variable RE
At HIGH RE Penetrations		Monitor and review effectiveness of actions; revise	Make additional changes to market rules to meet technical needs, such as accessing flexibility, minimizing uncertainty, and managing risk	Ensure broad systems solutions are sought, including smart grid/demand response, storage, and complementary flexible generators	

System-wide Approach More Effective



NATIONAL RENEWABLE ENERGY LABORATORY

Key Findings—Actions for Ministers

- 1. Commission a comprehensive assessment of the technical, institutional, human capital, and market status and factors influencing renewable energy integration
- 2. Develop visionary goals and plans at national and regional levels, and empower appropriate leadership to bring the visions to fruition
- 3. Lead the public engagement to communicate goals and needed actions to attain them
- 4. Engage in international coordination to share best practices and strengthen technical, human and institutional capabilities to achieve higher levels of renewable energy penetration

NATIONAL RENEWABLE ENERGY LABORATORY

120223222222222222222222 **************

STATE COLLE

1