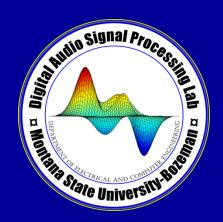
A Tutorial on Acoustical Transducers: Microphones and Loudspeakers



Robert C. Maher

Montana State University





Outline

- Introduction: What is sound?
- Microphones
 - Principles
 - General types
 - Sensitivity versus Frequency and Direction
- Loudspeakers
 - Principles
 - Enclosures
- Conclusion



Transduction

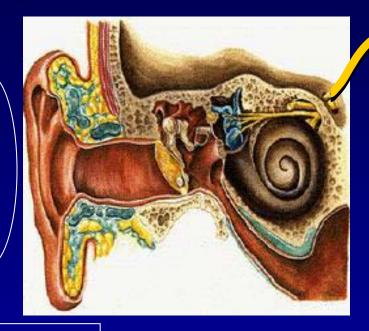
- Transduction means converting energy from one form to another
- Acoustic transduction generally means converting sound energy into an electrical signal, or an electrical signal into sound
- Microphones and loudspeakers are acoustic transducers



Acoustics and Psychoacoustics



Mechanical to Acoustical



Acoustical propagation (reflection, diffraction, absorption, etc.)

Acoustical to Mechanical

Mechanical to Electrical (nerve signals)

Electrical to Psychological



....

What is Sound?

- Vibration of air particles
- A rapid fluctuation in air pressure above and below the normal atmospheric pressure
- A wave phenomenon: we can observe the fluctuation as a function of time and as a function of spatial position



Sound (cont.)

- Sound waves propagate through the air at approximately 343 meters per second
 - Or 1125 feet per second
 - Or 4.7 seconds per mile ≈ 5 seconds per mile
 - Or 13.5 inches per millisecond ≈ 1 foot per ms
- The speed of sound (c) varies as the square root of absolute temperature
 - Slower when cold, faster when hot
 - Ex: 331 m/s at 32°F, 353 m/s at 100°F



Sound (cont.)

- Sound waves have alternating high and low pressure phases
- Pure tones (sine waves) go from maximum pressure to minimum pressure and back to maximum pressure. This is one cycle or one waveform period (T).



Wavelength and Frequency

- If we know the waveform period and the speed of sound, we can compute how far the sound wave travels during one cycle. This is the wavelength (λ).
- Another way to describe a pure tone is its frequency (f): how many cycles occur in one second.



Wave Relationships

- $c = f \cdot \lambda$ $[m/s = /s \cdot m]$
- T = 1/f
- $\lambda = T \cdot c$
 - -c = speed of sound [m/s]
 - f = frequency [/s]
 - $-\lambda = wavelength [m]$
 - -T = period[s]
 - Note: high frequency implies short wavelength, low frequency implies long wavelength



Sound Amplitude and Intensity

- The amount of pressure change due to the sound wave is the sound amplitude
- The motion of the air particles due to the sound wave can transfer energy
- The rate at which energy is delivered by the wave is the sound power [W (watts)]
- The power delivered per unit area is the sound intensity [W/m²]

Microphone Principles

Concepts:

- Since sound is a pressure disturbance, we need a pressure gauge of some sort
- Since sound exerts a pressure, we can use it to drive an electrical generator
- Since sound is a wave, we can measure simultaneously at two (or more) different positions to figure out the direction the wave is going



Microphone: Diaphragm and Generating Element

- Diaphragm: a membrane that can be set into motion by sound waves
 - Sensitivity: how much motion from a given sound intensity
- Generating Element: an electromechanical device that converts motion of the diaphragm into an electrical current and voltage
 - Sensitivity: how much electrical signal power is obtained from a given sound intensity



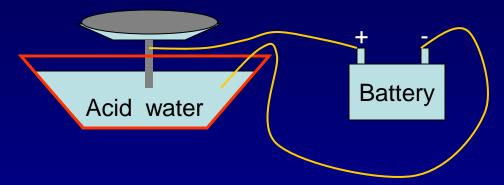
Electrical Generators

- Variable Resistor
- Variable Inductor
- Electromagnetic
- Variable Capacitor
- Piezoelectric
- Other exotic methods...




The First Microphones...

Alexander Graham Bell (variable resistor)



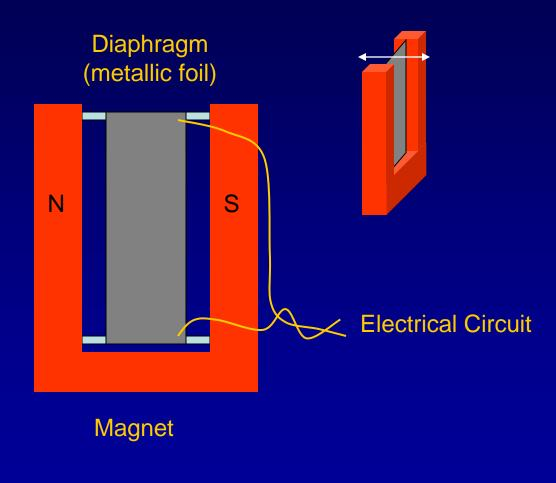
Carbon granules (variable resistor)





Ribbon Microphone

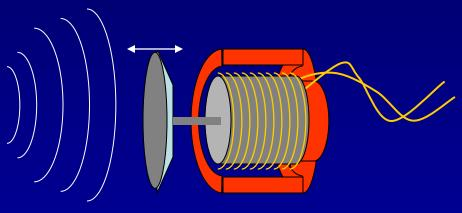







Dynamic Microphone

 Diaphragm moves a coil of wire through a fixed magnetic field: Faraday's Law indicates that a voltage is produced







Piezoelectric Microphone

- Piezoelectric generating element: certain crystals produce a voltage when distorted (piezo means "squeeze" in Greek)
- Diaphragm attached to piezo element
- Rugged, reasonably sensitive, not particularly linear



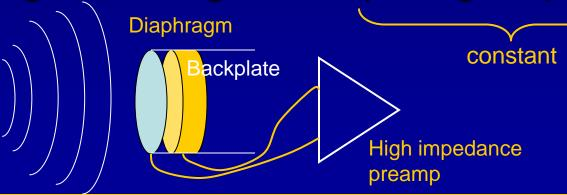
Capacitor (Condenser) Mic

- Variable electrical capacitance
 - British use the word "condenser"
- Currently the best for ultra sensitivity, low noise, and low distortion (precision sound level meters use condenser mics
- Difficult to manufacture, delicate, and can be too sensitive for some applications



Condenser Mic (cont.)

- Capacitance = charge / voltage
- Capacitance ≈ ε A / d
 A = area, d=distance between plates
 ε = permittivity
- signal voltage ≈ d · (charge / (ε · A))







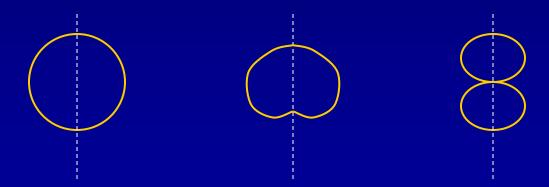
Microphone Patterns

- A single diaphragm acts like a pressure detector
- Two diaphragms can give a directional preference
- Placing the diaphragm in a tube or cavity can also give a directional preference



Microphone Patterns (cont.)

- Omnidirectional: all directions
- Unidirectional or Cardioid: one direction
- Bi-directional or 'figure 8': front and back pickup, side rejection





Microphone Coloration

- Most microphones are not equally sensitive at all frequencies
 - The human ear is not equally sensitive at all frequencies either!
- The frequency (and directional) irregularity of a microphone is called coloration
- Example: •



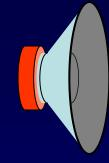
Loudspeakers

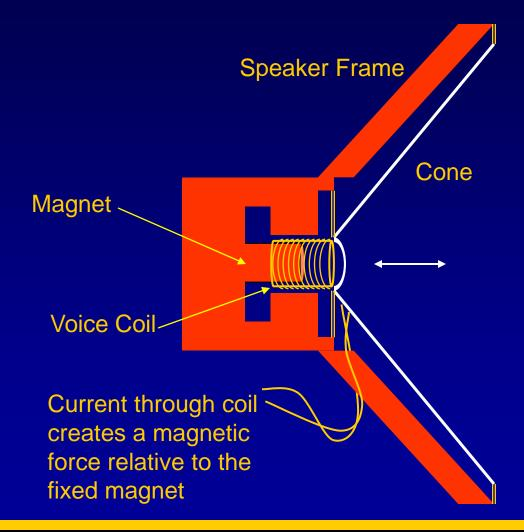
Loudspeakers

- Diaphragm attached to a motor element
- Diaphragm motion is proportional to the electrical signal (audio signal)
- Efficiency: how much acoustical power is produced from a given amount of input electrical power



Moving Coil Driver





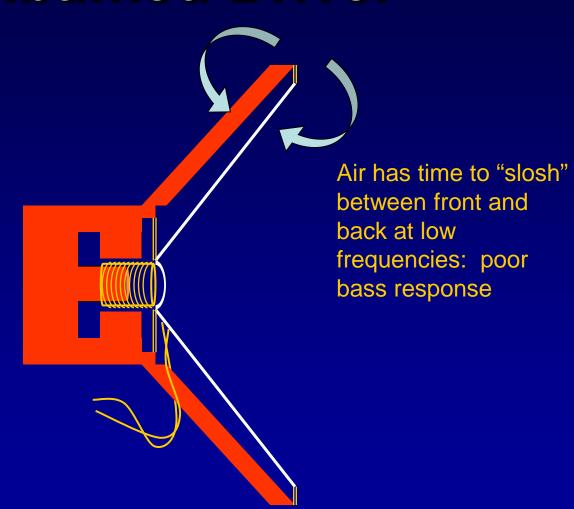


Mechanical Challenges

- Large diameter diaphragm can produce more acoustic power, but has large mass and directional effects
- Diaphragm displacement (in and out) controls sound intensity, but large displacement causes distortion
- Result: low frequencies require large diameter and large displacement




Unbaffled Driver





Baffled Driver (flush mount)



Baffle prevents front-back interaction: improved low frequency performance



Loudspeaker Enclosure

- Enclosure is a key part of the acoustical system design
- Sealed box or acoustic suspension
 - enclosed air acts like a spring
- Vented box or bass-reflex
 - enclosed air acts like a resonator
- Horns and baffles

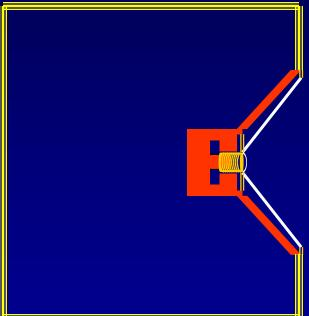


Acoustic Suspension

Sealed box acts as a

stiff "air spring"

Enclosed volume chosen for optimum restoring force



Relatively weak (compliant) cone suspension

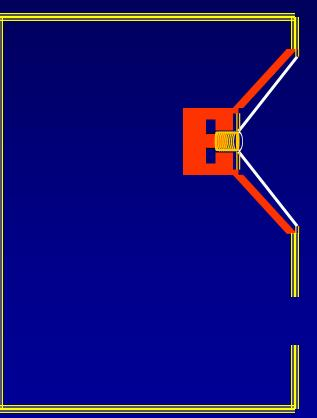
Greatly reduced nonlinear distortion!



Ported (Resonant) Enclosure

Ported box is a Helmholtz resonator.

Enclosed volume and port size chosen to boost acoustic efficiency at low frequencies: reduces required cone motion for a given output, allowing lower distortion.



Driver acts as a direct radiator at frequencies above box resonance.

Port (hole): radiates only at frequencies near box resonant frequency, but reduces cone motion.



Other Loudspeaker Issues

- Multi-way loudspeakers: separate driver elements optimized for low, mid, and high frequencies (woofer, squawker, tweeter)
- Horns: improve acoustical coupling between driver and the air
- Transmission line enclosures
- Electrostatic driver elements
- 'Powered' speakers



Conclusions

- Microphone: a means to sense the motion of air particles and create a proportional electrical signal
- Loudspeaker: a means to convert an electrical signal into proportional motion of air particles
- Engineering tradeoffs exist: there is not a single best solution for all situations

