OMICS Journals are welcoming Submissions

OMICS International welcomes submissions that are original and technically so as to serve both the developing world and developed countries in the best possible way.
OMICS Journals are poised in excellence by publishing high quality research.
OMICS International follows an Editorial Manager® System peer review process and boasts of a strong and active editorial board.

Editors and reviewers are experts in their field and provide anonymous, unbiased and detailed reviews of all submissions.


The journal gives the options of multiple language translations for all the articles and all archived articles are available in HTML, XML, PDF and audio formats. Also, all the published articles are archived in repositories and indexing services like DOAJ, CAS, Google Scholar, Scientific Commons, Index Copernicus, EBSCO, HINARI and GALE.

For more details please visit our website: http://omicsonline.org/Submitmanuscript.php





ISSN: 2157-7633



Shi-Jiang (John) Lu, PhD, MPH

Senior Director for Research Advanced Cell Technology Inc. 33 Locke Drive Marlborough, MA 01752, USA

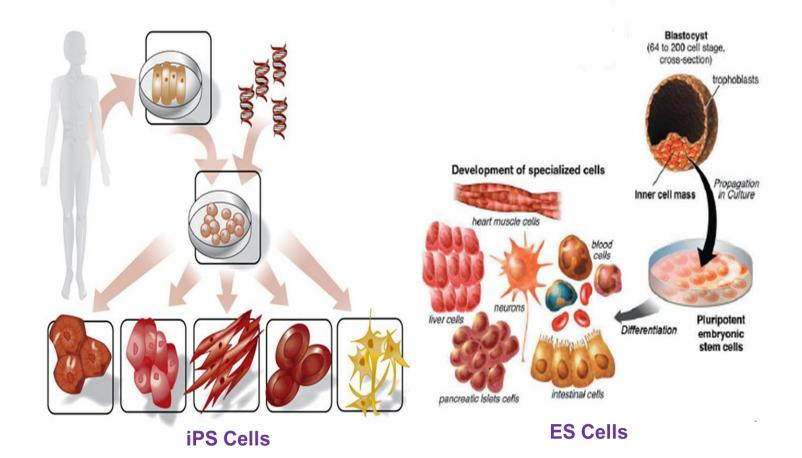






ISSN: 2157-7633

Human Pluripotent Stem Cells and Therapy ----From Bench to Clinic







ISSN: 2157-7633

Stem Cell Therapy Products: The Challenges

The Challenges:

TUMORIGENICITY & IMPURITY: Inappropriate differentiation, Not 100% of target cells and/or Undifferentiated stem cells

COMPLEXITY: Inadequate markers predictive of cell state and cell fate; Poor understanding of how cells interact with their microenvironment

MISDIFFERENTIATION & CELL DEATH: Poor understanding of cell fate and survival post transplantation, Migration and ectopic tissue formation

IMMUNOGENICITY: Host rejection





ISSN: 2157-7633

Stem Cell Therapy Products: The Strategy

Research Goal

- Simple, most predictive tests for characterization of cell-based products
- > A disease treatable locally by cells with an obvious endpoint

Outcome

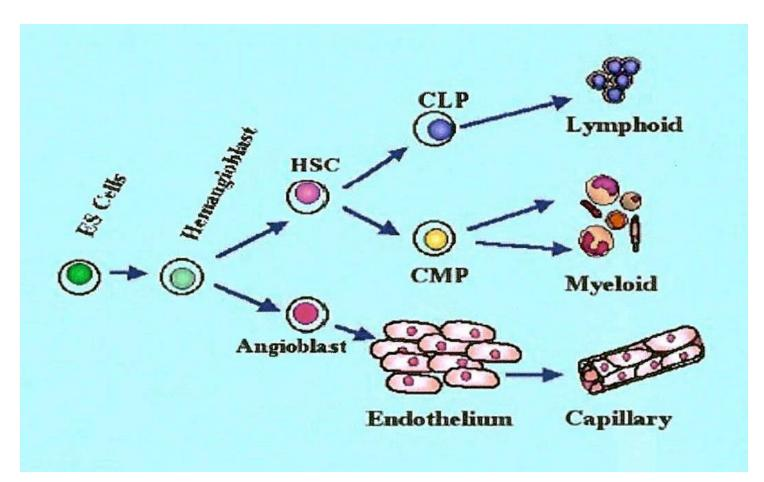
- Efficient product development
- Minimize testing costs
- Safe, effective products to market
- Minimum immune rejection






ISSN: 2157-7633

Hemangioblast

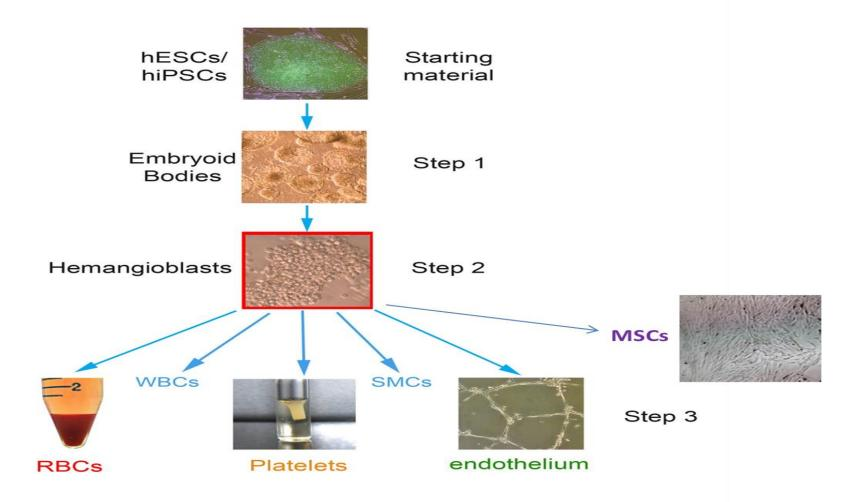






ISSN: 2157-7633

From Human Pluripotent Cells to Clinical Products

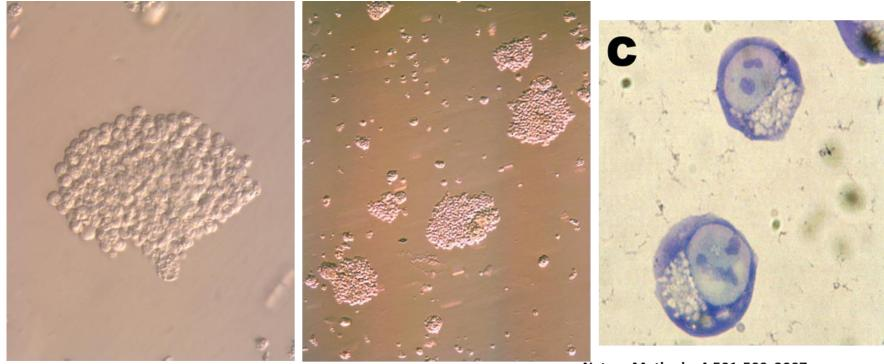






ISSN: 2157-7633

Hemangioblasts Generated from Multiple Human ES and iPS Cell Lines



10X

40X

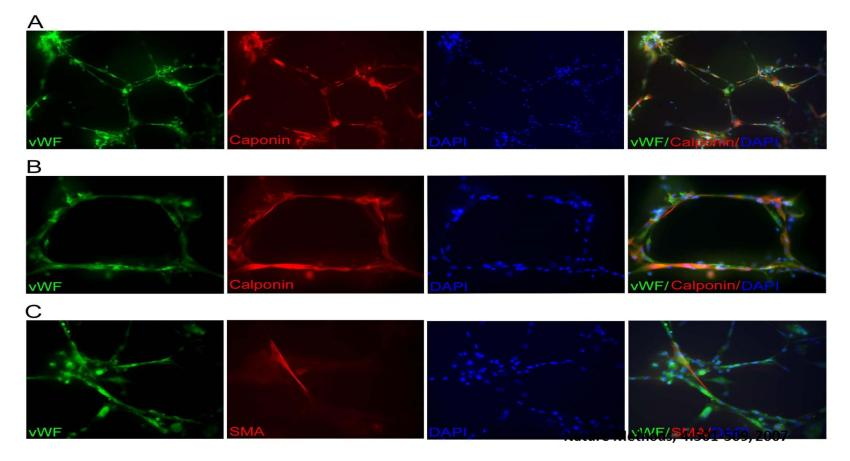
Nature Methods, 4:501-509, 2007



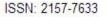


ISSN: 2157-7633

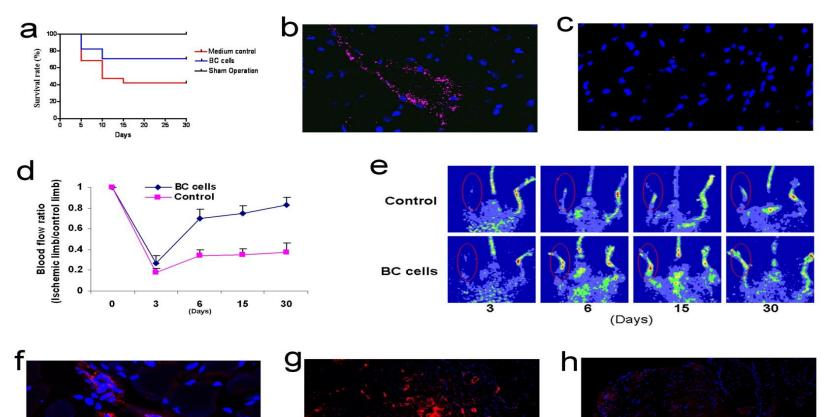
Functional Endothelial & Smooth Muscle Cells From Human PSC-Hemangioblasts







Rescue of Mice from Myocardial Infarction and Restoration of Blood Flow in Ischemic Limbs by Human PSC-Hemangioblasts



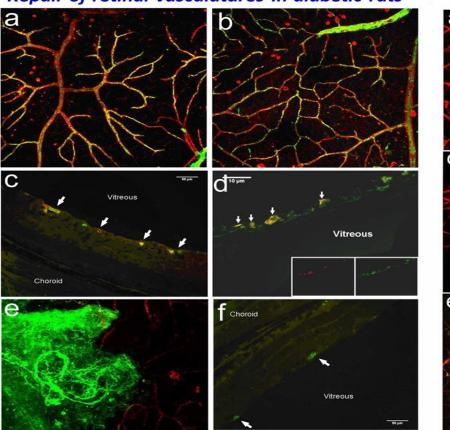
Nature Methods, 4:501-509, 2007



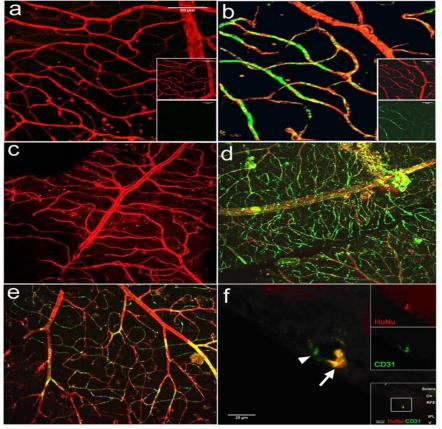
ISSN: 2157-7633

Human PSC-Hemangioblasts

Repair of retinal vasculatures in diabetic rats

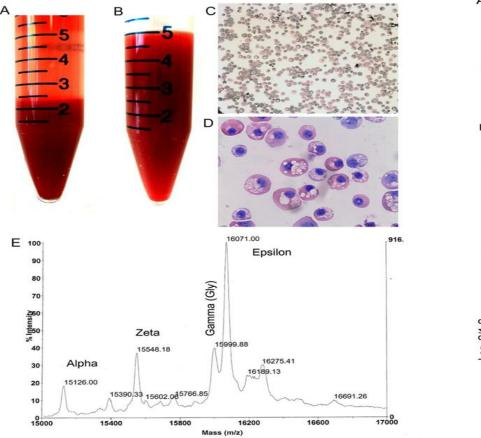


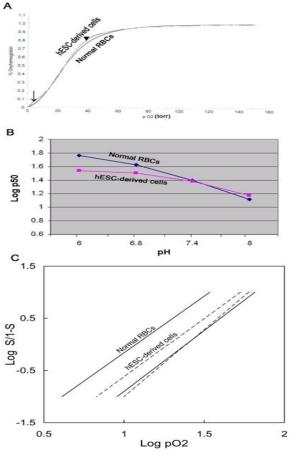
Repair of ischemic retinal vasculatures in mice





Large Scale Production to Functional Red Blood Cells from human PSCs





Blood 112:4475-4484, 2008



ISSN: 2157-7633

Journal of Stem Cell Research & Therapy



Media Coverage for Red Blood Cell Work

The New Hork Eimes nytimes.com

PRINTER-FRIENDLY FORM SPONSORED

September 9, 2008

For Stem Cells, a Role on the Battlefield

By ANDREW POLLACK

When people envision using human embryonic stem cells for "regenerative medicine," they often talk about making neurons to treat Parkinson's disease, cardiac cells to repair the damage caused by a heart attack, or pancreatic islet cells to replace those destroyed by diabetes.



Tuesday, Aug. 19, 2008 Stem Cells May Help **Transfusion Supplies** By AP/MALCOLM RITTER

Scientists can they've found an afficient way to make red blood cells from human embryonic stem AD Associated Press

Related News

Stem cell advance may help transfusion supplies The Associated Press - 32 minutes ago

Clinical-Scale Generation of instianal Dad Blood Calls from

Stem cell advance may help transfusion supplies By MALCOLM RITTER - 1 hour ago

NEW YORK (AP) - Scientists say they've found an efficient way to make red b



http://www.latimes.com/news/science/la-sci-blood20-2008aug20,0,2760531.story From the Los Angeles Times

Researchers produce blood in lab from stem cells

The discovery marks a technical advance but has a long way to go before it can be considered an alternative to donor blood By Karen Kaplan

Los Angeles Times Staff Writer

1:07 PM PDT, August 19, 2008



Technology » Science & Space Shop for Gadgets

Scientists make red blood cells from embryonic stem cells

Posted 1h 41m ago | Comments 6 | Recommend 2 E-mail | Save | Print | 555 By Malcolm Ritter, Associated Press 🔿 Mixx it

THE MAGAZINE INTERNATIONAL EDITION msnbc

Ne	wsw	eek				SE	ARCI
Periscope	National News	International	Next 2008	Iraq War	Issues 2008	Against the Odds	Vid
Top S Pakis	Story Itan's Musharraf to	Resign, Leave th	Latest News From an oil platform, McCain touts drilling agenda				
My Journey to the Top			Video Presidential Veepstakes				

Stem cell advance may help transfusion BE supplies

Scientists make red blood cells from embryonic stem cells: may someday

REUTERS

LATEST NEWS Q SPECULATION OVER VP PICKS HITS FEVER PITCH

 Live from Beijing Get the latest Olympics news, event schedules and more Olympics Coverage
Olympics Coverage

Home > News >

HOME **BUSINESS & FINANCE** Stem cells could allow "blood farme " company save

boston.com

You are here:

THIS STORY HAS BEEN FORMATTED FOR EASY PRINTING

Stem cells may bring bottomless blood bank

The Boston Blobe

Rela

Bara

Sign

camp Barac

Alter

ACT says it made billions of viable cells

By Carolyn Y. Johnson, Globe Staff | August 20, 2008

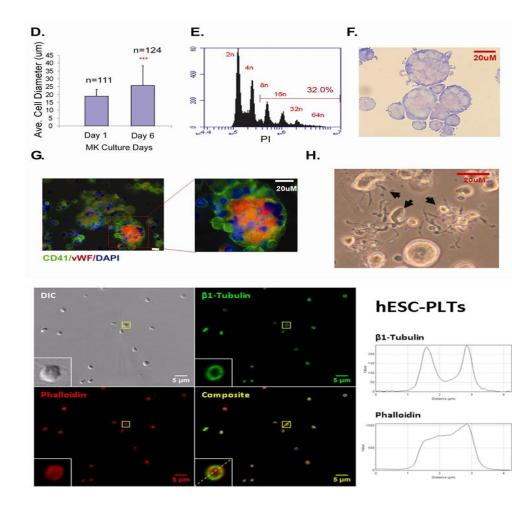
Scientists at Advanced Cell Technology Inc., the Worcester stem cell company that is running out of cash, reported yesterday that they have created large numbers of red blood cells from human embryonic stem cells.






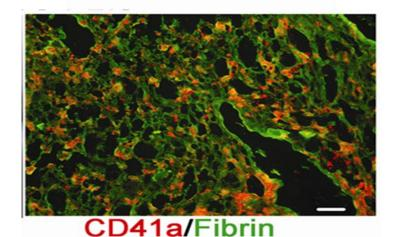
ISSN: 2157-7633

Efficient Generation of Functional Megakaryocytes and Platelets from PSC-hemangioblasts



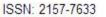


+ PLTs - PLTs



Cell Res., 21:530-545, 2011





Selected Invited Lectures

1. Invited Speaker, **The 1st International Conference on Basic and Clinical Immunogenomics**, October 3-7, 2004, Budapest, Hungary. Seminar Title: Hematopoietic precursors derived from primate ES cells exhibit an embryonic gene expression pattern.

- 2. Invited lecture, **Massachusetts General Hospital/Harvard Medical School**, Boston, MA, October 9, 2007. Lecture Title: Functional hemangioblasts derived from human embryonic stem cells.
- 3. Invited Lecture, Institute of Hematology, Chinese Academy of Medical Sciences/Peking Union Medical College, and Union Stem Cells and Gene Engineering Co. LTD, Tianjin, China, December 31, 2007. Lecture Title: The challenge and promise of human embryonic stem cell therapies.
- 4. Special Invited Lecture, **Pochon CHA University/Cha Stem Institute**, Seoul, South Korea, Oct. 15, 2008. Lecture Title: Functional red blood cells derived from human embryonic stem cells.
- 5. Invited Speaker, **International Forum on Stem Cells**, Tianjin, China, Oct. 16-18, 2008. Seminar Title: Biological properties of hemangioblasts derived from human embryonic stem cells.
- 6. Invited Speaker, **The 50th Anniversary Celebration Symposium of Beijing Institute of Ophthalmology & Ophthalmology Development Forum**, Beijing, China, May 29, 2009. Title: Human Embryonic Stem Cells---from Bench to Clinics.
- 7. Invited Speaker, **BioKorea 2009**, Sept. 16-18, 2009, COREX, Seoul, Korea. Title: Directed Differentiation of Human ES Cells to Functional Hemangioblastic Cells.
- 8. Invited Speaker, **Stem Cells for Drug Developer**, Boston, MA, April 27-28, 2011. Title: Hemangioblastic derivatives from human pluripotent stem cells: Potentials for clinical application and drug testing.
- 9. Invited Speaker, Annual Meeting of Jilin Society of Pathophysiology, Yanbian, Jilin, China, July 8-11, 2011. Title: Hemangioblastic differentiation from human pluripotent stem cells.
- 10. Invited Speaker, International Forum on Stem Cells 2012, Tianjin, China, November 01-03, 2012. Title: Human Pluripotent Stem Cells--From Bench to Clinic: The ACT Experience.
- 11. Invited Speaker, **3rd Stem Cells for Drug Developer**, Boston, MA, March 20-21, 2013. Title: A Defined and Robust In Vitro System to Differentiate hPSCs into Functional Blood Cells.
- 12. Invited Speaker and Session Chair, **Stem Cell Summit 2013**, Boston, MA, April 29-30, 2013. Title: Robust Generation of Functional Vascular and Blood Cells from human PSCs.
- 13. Invited Speaker, Therapeutics Discovery Symposia-2013: STEM CELLS & CELL SIGNALING 2013 Meeting on Regenerative Medicine to Tissue Engineering & Therapeutics, Boston, MA, May 01-02, 2013. Title: Blood Cells from Pluripotent Stem Cells: The Promise and Challenge for Clinical Application.
- 14. Invited Speaker, **World Summit on Regenerative Medicine-2013**, Xi'An, China, Oct. 19 to 22, 2013. Embryonic stem cells—discussion leader: Clinical target sensory organs—Speaker: Commercialization of Stem Cells—Speaker



ISSN: 2157-7633



- 1. X. Wang, EA. Kimbrel, K. Ijichi, D. Paul, J. Chu, NA. Kouris, G. Yavanian, **S-J. Lu**, JS. Pachter, S. Crocke, R. Lanza and R-H. Xu: Human ES cell-derived MSCs outperform bone marrow MSCs in treating an EAE model of multiple sclerosis. **Stem Cell Reports**, 3:115-130, 2014.
- 2. S-J. Lu*, T. Kelley, Q. Feng, A. Chen, S. Reuveny, R. Lanza and S KW. Oh. 3D Microcarrier System for Efficient Differentiation of Human Pluripotent Stem Cells into Hematopoietic Cells without Feeders and Serum. Reg. Med. 8:413-424, 2013. *corresponding author.
- S.J. Lu*, F. Li, H. Yin, Q. Feng, E.A. Kimbrel, E. Hahm, J.N. Thon, W. Wang, J. E. Italiano, J. Cho* and R. Lanza*. Platelets generated from human embryonic stem cells are functional in vitro and in the microcirculation of living mice. Cell Res., 21:530-545, 2011. * corresponding authors.
- 4. Q. Feng, **S.J. Lu***, I. Klimanskaya, I. Gomes, Y. Chung, G. R. Honig, K-S. Kim, R. Lanza*: Hemangioblastic derivatives from human induced pluripotent stem cells exhibit limited expansion and early senescence. **Stem Cells** 28:704-712, 2010, *corresponding authors.
- Lu, S.J*., Feng, Q., Park, J.S. and Lanza, R. Direct differentiation of red blood cells from human embryonic stem cells. Methods Mol. Bio. 636:105-121, 2010. *corresponding author
- 6. Lu, S.J., Ivanova, Y., Feng, Q., Luo, C. and Lanza, R. Hemangioblasts from human embryonic stem cells generate multilayered blood vessels with functional smooth muscle cells. **Reg. Med.** 4:37-47, 2009.
- 7. Lu, S.J., Luo, C., Holton, C., Feng, Q., Ivanova, Y. and Lanza, R. Robust generation of hemangioblastic progenitors from human embryonic stem cells. **Reg. Med**. 3:693-704, 2008.
- Lu, S.J*.; Feng, Q*.; Park, J.S*., Vida, L.; Lee, B.S.; Strausbauch, M.; Wettstein, P.J.; Honig, G.R.; and Lanza, R. Biologic properties and enucleation of red blood cells from human embryonic stem cells**. Blood 112:4475-4484, 2008; with commentary in Blood, 112:4362-4363, 2008. *equal contribution authors. **(Ranked 16th in Discover's Top 100 Science Stories of 2008).
- 9. Chung, Y.; Klimanskaya, I.; Becker, S.; Li, T.; Maserati, M.; Lu, S.J.; Zdravkovic, T.; Ilica, D.; Genbacev, O.; Fisher, S.; Krtolica, A.; Lanza, R. Human embryonic stem cell lines generated without embryo destruction. Cell Stem Cell, 2: 113-117, 2008.
- **10.** Lu, S.J*.; Hipp, J*.; Feng, Q.; Hipp, J.; Lanza, R. and Atala, A. Genechip analysis of human embryonic stem cells into hemangioblasts: An in silico dissection of mixed phenotypes. **Genome Biol**. 2007, 8:R240. * equal contribution authors.





ISSN: 2157-7633

Selected Publications

11. Lu, S.J.; Feng, Q.; Ivanova, Y.; Luo, C.; Li, T.; Li, F., Honig, G.R. and Lanza, R. Recombinant HoxB4 fusion proteins enhance hematopoietic differentiation of human embryonic stem cells. **Stem Cells and Dev**. 16:547-559, 2007.

12. Lu, S.J.; Feng, Q.; Caballero, S.; Chen, Y.; Moore, M.A.S.; Grant, M.B. and Lanza, R. Generation of functional hemangioblasts from human embryonic stem cells. **Nature Methods**, 4:501-509, 2007.

Klimanskaya, I.; Chung, Y.; Becker, S.; Lu, S.J.; Lanza, R. Human embryonic stem cell lines derived from single blastomeres. Nature, 444:481-485, 2006.

13. Chung, Y.; Klimanskaya, I.; Becker, S.; Marh, J.; **Lu, S.J**.; Johnson, J.; Meisner, L.; Lanza, R. Embryonic and extraembryonic stem cell lines derived from single mouse blastomeres. **Nature**, 439:216-219, 2006.

14. Lu, S.J*., Li, F., Vida, L. and Honig, G.R. CD34+CD38- hematopoietic precursors derived from human embryonic stem cells exhibit an embryonic gene expression pattern. **Blood**, 103:4134-4141, 2004. *corresponding author.


15. Lu, S.J*., Quan, C., Li, F., Vida, L. and Honig, G.R. Hematopoietic progenitor cells derived from embryonic stem cells: Analysis of gene expression. **Stem Cells** 20: 428-437, 2002. *corresponding author.

16. Lu, S.J., Li, F., Vida, L. and Honig, G.R. Comparative gene expression in hematopoietic progenitor cells derived from embryonic stem cells. **Exp. Hematol**., 30: 58-66, 2002.

17. Li, F., Lu, S.J., Vida, L., Thomson, J.A. and Honig, G.R. Bone morphogenetic protein-4 induces efficient hematopoietic differentiation of rhesus monkey embryonic stem cells in vitro. **Blood**, 98: 335-342, 2001.

Stem Cells Research & Therapy Related Journals

 Single Cell Biology
 Cell & Developmental Biology
 Journal of Cell Science & Therapy



Stem Cell Research & Therapy Related Conferences

 4th International Conference and Exhibition on Cell & Gene Therapy
 5th World Congress on Cell Science & Stem Cell Research
 4th World Congress on Cell Science & Stem Cell Research



OMICS Group Open Access Membership

OMICS publishing Group Open Access Membership enables academic and research institutions, funders and corporations to actively encourage open access in scholarly communication and the dissemination of research published by their authors. For more details and benefits, click on the link below: http://omicsonline.org/membership.php

