OMICS Journals are welcoming Submissions

OMICS International welcomes submissions that are original and technically so as to serve both the developing world and developed countries in the best possible way.

OMICS Journals are poised in excellence by publishing high quality research.

OMICS International follows an Editorial Manager® System peer review process and boasts of a strong and active editorial board.

Editors and reviewers are experts in their field and provide anonymous, unbiased and detailed reviews of all submissions.

The journal gives the options of multiple language translations for all the articles and all archived articles are available in HTML, XML, PDF and audio formats. Also, all the published articles are archived in repositories and indexing services like DOAJ, CAS, Google Scholar, Scientific Commons, Index Copernicus, EBSCO, HINARI and GALE.

For more details please visit our website: http://omicsonline.org/Submitmanuscript.php



Open Access

ISSN: 2157-7633



Sivaramakrishna Koganti, Ph.D.
Postdoctoral Research Scholar
University of Iowa Hospitals and Clinics, USA

College of Medicine
2278 CBRB(Carver Biomedical Research Building)
285 Newton Road
Iowa City, USA



Open Access

ISSN: 2157-7633

Research Interests

- 1. Effect of 2-Methoxyestradiol(2ME2), the final metabolite of estrogen metabolism on Angiotensin Type I Receptor(AT1R) Expression and Function
- 2. 2ME2 Mediated Cell Signaling Mechanism(s) for AT1R Downregulation



Open Access

ISSN: 2157-7633

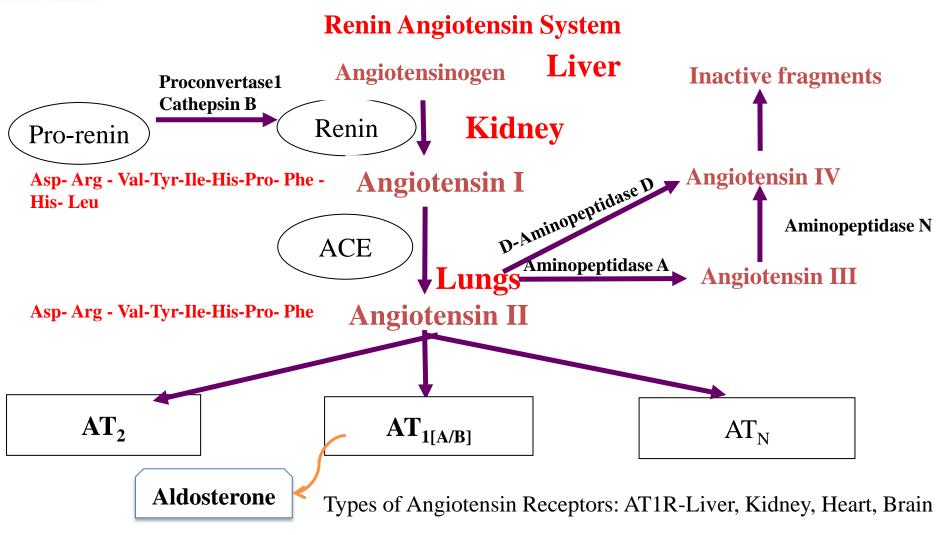
Pathophysiological Actions of AT1R

- Hypertension
- Hypertrophy/hyperplasia
- Post-Myocardial infarction
- Heart Failure
- Breast cancer
- Atherosclerosis
- Liver fibrosis
- Angiotensin II/angiotensin II type I receptor (AT1R) signaling promotes MCF-7 breast cancer cells survival via PI3-kinase/Akt pathway. Zhao Y, ChenX et al. J Cell Physiol, 2010 Oct; 225(1):168-73. doi: 10.1002/jcp.22209
- Molecular characterization of angiotensin II--induced hypertrophy of cardiac myocytes and hyperplasia of cardiac fibroblasts. Critical role of the AT1 receptor subtype. Sadoshima J and Izumo S. Circ Res, 1993 Sep; 73(3):413-23
- Increased angiotensin II type 1 receptor expression in hypercholesterolemic atherosclerosis in rabbits. Yang BC, Phillips MI et al. Arterioscler Thromb Vasc Biol. 1998 Sep;18(9):1433-
- Mineralocorticoid and AT1 receptors in the paraventricular nucleus contribute to sympathetic hyperactivity and cardiac dysfunction in rats post myocardial infarct. Huang BS, Chen a et al. J Physiol. 2014 Jun 20. [Epub ahead of print]
- Angiotensin-II type 1 receptor interaction is a major regulator for liver fibrosis development in rats. Yoshiji H, Kuriyama S et al. Hepatology. 2001 Oct;34(4 Pt 1):745-50.
- The angiotensin II type 2 receptor in cardiovascular disease. Lemarie CA et al. J Renin Angiotensin Aldosterone Syst. 2010 Mar; 11(1):19-31. doi: 10.1177/1470320309347785. Epub 2009 Oct 27



Open Access

ISSN: 2157-7633



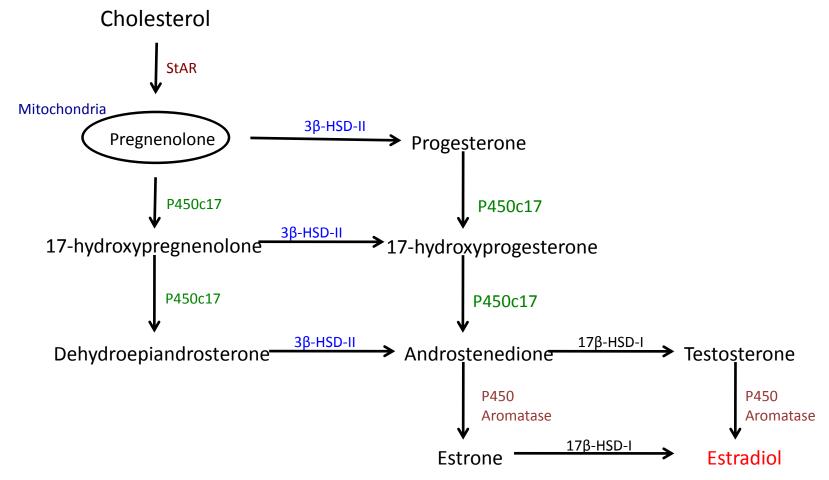
Atlas, S. A. (2007) The renin-angiotensin aldosterone system: pathophysiological role and pharmacologic inhibition, Journal of managed care pharmacy: JMCP 13, 9-20.




Open Access

ISSN: 2157-7633

Estradiol Synthesis from Cholesterol

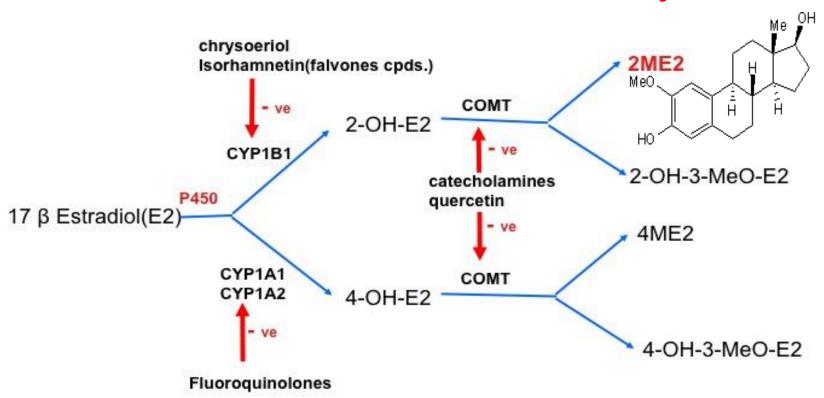






ISSN: 2157-7633

Metabolism of Estradiol to 2-Methoxyestradiol



- Is 2-Methoxyestradiol an Endogenous Estrogen Metabolite That Inhibits Mammary Carcinogenesis? Bao Ting Zhu and Allan H. Conney; Cancer research 58, 2269-2277,1998
- Methoxyestradiols Mediate the Antimitogenic Effects of Estradiol on Vascular Smooth Muscle Cells Via Estrogen Receptor-Independent Mechanisms. Dubey, R. K., D. G. Gillespie, L. C. et al.. Biochem Biophys Res Commun 278, 27-33, 2000



Open Access

ISSN: 2157-7633

Research Study

Cell Models:

1. A continuously passaged (normal) rat liver epithelial cells (WB)

The WB cells were maintained in Richter's Improved Minimum Essential Medium containing 10% fetal bovine serum (FBS), at 37° C in 5% CO₂ under 100% humidity

2. Rat primary aortic smooth muscle cells(VSMC)

VSMC were maintained in Richter's Improved Minimum Essential Medium containing 20% fetal bovine serum (FBS) at 37° C in 5% CO₂ under 100% humidity

Cells were grown to 75-80% confluence, and treatments were initiated in fresh medium




Open Access

SSN: 2157-763

Conclusions

- Our study shows for the first time that 2ME2 mediates AT1R down-regulation through G-protein coupled receptor 30 tethering with epidermal growth factor receptor (EGFR) by activating matrix metalloproteinases inducing ERK1/2 activation.
- 2ME2 mediated changes in AT1R expression may provide beneficial effects to the cardiovascular disorders such as hypertension





ISSN: 2157-7633

PUBLICATIONS & PRESENTATIONS


Sivaramakrishna, Koganti, Russell Snyder, Thomas Thekkumkara," Pharmacologic Effects of 2-Methoxyestradiol on Angiotensin Type 1 Receptor Down-regulation in Rat Liver Epithelial and Aortic Smooth Muscle Cells" *Gender Medicine*, 2012, Pubmed ID: 22366193.

Sivaramakrishna Koganti, Russell Snyder, Upendra Gumaste, Vardan Karamyan, Thomas Thekkumkara, "2-Methoxyestradiol binding of GPR30 down-regulates angiotensin AT₁ receptor" *The European Journal of Pharmacology,* 2013, Pubmed ID: 24262995.

Sivaramakrishna Koganti, Thomas Thekkumkara. *Experimental Biology, Anaheim, CA*. 4/2010.2-Methoxy Estradiol Mediated Downregulation of Angiotensin Type 1 Receptor Expression.

Stem Cells Research & Therapy Related Journals

- ➤ Single Cell Biology
- > Cell & Developmental Biology
- Journal of Cell Science & Therapy



Stem Cell Research & Therapy Related Conferences

- ➤ 4th International Conference and Exhibition on Cell & Gene Therapy
- > 5th World Congress on Cell Science & Stem Cell Research
- > 4th World Congress on Cell Science & Stem Cell Research



